

3 552 H

JOURNAL AND PROCEEDINGS OF THE

ROYAL SOCIETY OF NEW SOUTH WALES

Volume 133 Parts 3 and 4 (Nos 397-398)

2000

ISSN 0035-9173

PUBLISHED BY THE SOCIETY PO BOX 1525, MACQUARIE CENTRE, NSW 2113 Issued December 2000

THE ROYAL SOCIETY OF NEW SOUTH WALES

OFFICE BEARERS FOR 2000-2001

Patrons	His Excellency the Honourable Sir William Deane, AC, KBE, Governor
	General of the Commonwealth of Australia.
	His Excellency the Honourable Gordon Samuels, AC, CVO, Governor of New
	South Wales.
President	Prof. P.A. Williams, BA (Hons), PhD Macq.
Vice Presidents	Dr. D.J. O'Connor, BSc, MSc, PhD Melb, MEc, BEc Syd, FRACI, C.Chem
	Dr. E.C. Potter, PhD Lond, FRSC, FRACI, DIC.
	Prof. W.E. Smith, MSc Syd, MSc Oxon, PhD NSW, MInstP, MAIP.
	Prof. D.J. Swaine, MSc Melb, PhD Aberd, FRACI
	Mr. C. Wilmot
Hon. Secretaries	Mrs M. Krysko von Tryst, BSc, Grad.Dip.Min.Tech NSW, MAusIMM.
	Dr. P.R. Evans, BA Oxon, PhD Bristol, MAIG.
Hon. Treasurer	A/Prof. A.T. Baker, BSc, PhD NSW, FRACI, C.Chem.
Hon. Librarian	Miss P.M. Callaghan, BSc Syd, MSc Macq, ALAA.
Councillors	Dr. D.F. Branagan, MSc, PhD Syd, FGS, MAusIMM.
	Mr. D.A. Craddock, BSc(Eng).
	Mr. J.R. Hardie, BSc Syd, FGS, MACE.
	Dr. M.R. Lake, BSc, PhD Syd, MAIP
	Mr. E.D. O'Keeffe, BSc, DipEd NSW, MSc Macq.
	Emer. Prof. A.G. Shannon, AM, PhD UNE, EdD City, DSc UTS, CMath.
	Prof. R.S. Vagg, BSc, MSc NSW, PhD Macq, C.Chem, FRACI
New England Rep.	Dr. M.P. Fewell, BSc.(Hons), PhD ANU
Southern Highlands	Rep.
	Mr. H.B. Perry BSc

Mr. H.R Perry, BSc.

The Society originated in the year 1821 as the Philosophical Society of Australasia. Its main function is the promotion of Science by: publishing results of scientific investigations in its *Journal and Proceedings*; conducting monthly meetings; organising summer science schools for senior secondary school students; awarding prizes and medals; and by liason with other scientific societies. Special meetings are held for: the Pollock Memorial Lecture in Physics and Mathematics, the Liversidge Research Lecture in Chemistry, the Clarke Memorial Lecture in Geology, Zoology and Botany, and the Poggendorf Lecture in Agricultural Science.

Membership, as an Ordinary, Associate or Absentee Member, is open to any person whose application is acceptable to the Society. An application must be supported by two members of the Society. Subscriptions for the Journal only are accepted. The Society welcomes, from members and non-members, manuscripts of research and review articles in all branches of science, art, literature and philosophy for publication in the *Journal and Proceedings*. Manuscripts from non-members must be communicated through a member.

ISSN 0035-9173

© 2000 Royal Society of NSW. The appearance of the code at the top of the first page of an article in this journal indicates the copyright owner's consent that copies of the article may be made for personal or internal use, or for the personal or internal use of specific clients. This consent is given on the condition, however, that the copier pay the stated per-copy fee through the Copyright Clearance Centre Inc., 222 Rosewood Drive, Danvers, Massachusetts, 01923, USA (CCC Online http://www.copyright.com) for copying beyond that permitted by sections 107 and 108 of the US Copyright Law. This consent does not extend to other kinds of copying, such as copying for general distribution, for advertising or promotional purposes, for creating new collective works, or for resale. Responsibility for interpretations, opinions, reproductions and data published on behalf of authors rests with the relevant authors, not with the Royal Society of New South Wales.

Funeral Arrangements for Plants: An Essay in Organic Geochemistry

MICHAEL A. WILSON¹, G.S. KAMALI KANNANGARA AND DAMIAN E. SMEULDERS

Abstract: Organic geochemistry literally is the dead end of science since it is concerned with the transformation of decaying plant material into humic substances, coal, petroleum and natural gas. The transformation process is primarily controlled by the possible degree of oxidation. Under reducing conditions coal and gas are formed and under oxidising conditions humic material is formed. Not surprisingly, the nature of the input vegetation also has an effect on the type of decomposed organic matter produced. One new finding for oxidising environments, reported here, is the concept of a host-guest structures where smaller molecules reside within a framework of a macromolecular host primarily derived from lignin. The guests within the host cannot be removed by physical separation. The structure of the host can be determined by pyrolysis gas chromatography mass spectrometry and nuclear magnetic resonance techniques. Differential thermal analysis, methylation and gas chromatography mass spectrometry and nuclear magnetic resonance data can be used to identify the guests. Some of the guests are probably held by hydrogen bonding but others are true prisoners in that they are alkanes and hence have no binding sites.

Keywords: Humic substances, Host-guest theory, COSY NMR, Differential thermal analysis

INTRODUCTION

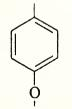
The study of a leaf which is physically connected to a plant, belongs to the discipline of botany. For a few moments after death, while a leaf floats to the ground, the study of the mobile object belongs to the aerodynamicist, but thereafter, the leaf is the property of organic geochemists, the undertakers of the scientific world.

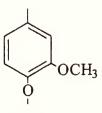
Animals contribute little to decaying matter and it is the major components of plants that

OCH₁

are significant. These in order of importance are carbohydrates and lignin, (Figure 1) i.e. the C_3 aryl macromolecular skeletal component containing various amounts of syringyl parahydroxyphenol or guaiacyl groups, that keeps plants upright. To a lesser extent but still important, are proteins and pigments e.g. chlorophyll (Figure 2), and also tannins and alkadiene polymers. These materials may be transposed by microorganisms and the detritus from microorganisms should not be underestimated; they too have to die.

CH₃O





para-Hydroxyphenyl

Guaiacyl

¹32nd Liversidge Research Lecturer

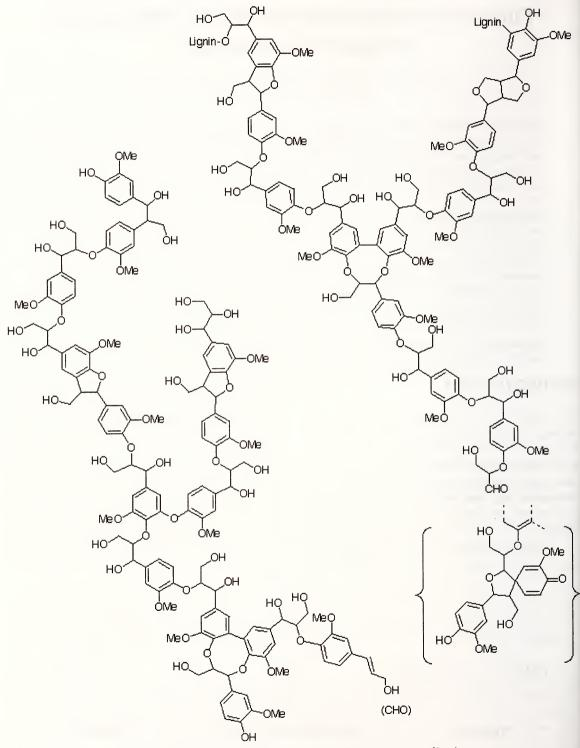


Fig. 1. Typical molecular structure of gymnosperm lignin.

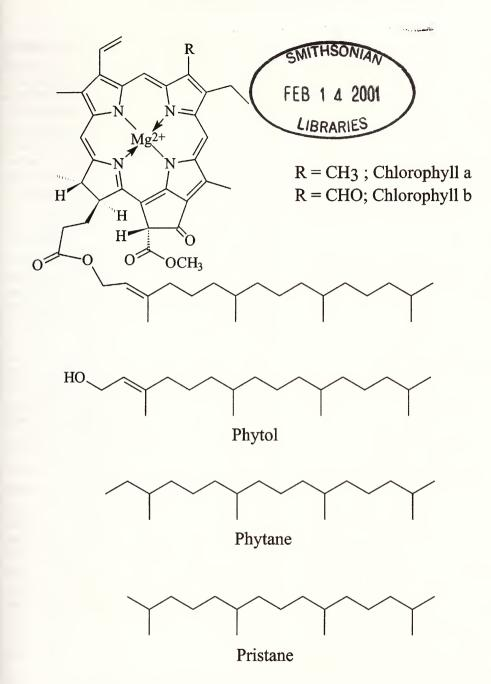


Fig. 2. Structure of chlorophyll illustrating the phytol chain. On cleavage under reducing conditions phytane is formed but on oxidation one carbon is lost to form pristane.

Once on the ground two things can happen to the leaf. It may be transposed by oxidation or by reduction. These are the great overriding chemical reactions on the planet primarily brought about by the two redox half couples: $\frac{1}{2}$ O₂ + 2H⁺ \rightarrow H₂O + 2e and 2H⁺ + 2e \rightarrow H₂ either directly or through biological activity. Sometimes cyclic processes, involving both oxidation and reduction in sequence, can ensure that transformations can occur via both routes.

The limiting factor in our understanding of both oxidation and reduction processes has been the lack of methodology available for understanding the molecular structure of amorphous, non crystalline solvent insoluble organic solids. It has only been over the last twenty years with advances in appropriate instrumentation that progress has been made. Major advances have been made because of the development of three techniques. These are :

1) the development of separation methodology for high molecular weight solids (Swift, 1989),

2) the development of solid state high resolution nuclear magnetic resonance spectroscopy (NMR),

3) the development of pyrolysis gas chromatography mass spectrometry (py GC/MS).

Gel permeation chromatography and dialysis have allowed the complex macromolecules that arise from the decomposition of plants to be separated so that they can be studied. They have also allowed assessment of molecular weight and size to be determined which, with structural and elemental data, has allowed constraints on molecular formulae (Sihombing et al., 1996). Laser desorption mass spectrometry can also be useful to obtain molecular weights directly (Wilson et al., 1992). The development of nuclear magnetic resonance spectroscopy (NMR) in geochemistry (Wilson, 1987), particularly solid state NMR (for which myself, Pat Hatcher (now at Ohio State) and Caroline Preston (Forestry Canada) can claim to have contributed) has allowed some understanding of structural group composition and the nature of transformation processes. While the detail obtained on proteins is not present in ¹H or ¹³C NMR spectra of these materials it is possible to estimate structural group content including the fraction of carbon which is aromatic f_a, the fraction of carbon which is carboxylic (ester or amide have usually been hydrolysed during preparation), and the fraction of carbon which is alcoholic (primarily carbohydrate). Using selected spectral editing techniques it is possible to estimate the fraction of carbon which is aromatic and protonated fa^{a,H}, and the length of the aliphatic chains. The amounts of methoxy, phenolic anchiomeric carbohydrate and ketonic and aldehyde groups are also measurable. Two "typical" analyses are shown in Table 1 for base soluble fractions from the same soil. When combined with elemental data additional constraints on structure are imposed.

Pyrolysis gas chromatography mass spectrometry (Saiz-Jimenez and de Leeuw, 1986) is essential for structural studies because many plant decomposition substances have such high molecular weights that conventional GC/MS is almost useless and only gives us information on a very small amount of organic matter present. Pyrolysis is a method of determining structures that are components of the macromolecules. Structures that are of interest are those which can be recognised as being devised from plant building blocks. The furans derive from carbohydrates while guaiacyl and syringyl groups from lignin structures. By measuring the amounts of these in different molecular weight fractions sequencing information can be obtained.

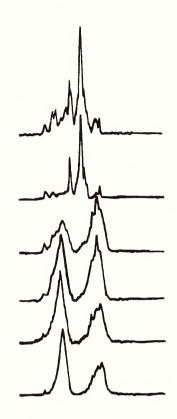
	\mathbf{f}_{COOH}	f_a	f _a ^{a,H}	\mathbf{f}_{OH}	$\mathbf{f}_{\mathbf{phenolic}}$	\mathbf{f}_{OMe}	$\rm f_{\rm CH_2}$	$f_{aliphatic}$
Fraction 1	0.15	0.35	0.30	0.20	0.05	0.10	0.10	0.10
Fraction 2	0.30	0.15	0.30	0.20	0.05	0.20	0.05	0.10

Table 1: Fractions of carbon types in geo-organic matter produced under oxidising conditions.

REDUCTION PRODUCTS

The loose term kerogen is used to identify products under reducing conditions (Tissot and Welte, 1984). Kerogens are further divided into three groups classified on the basis of the type of organic matter involved in transformation. Type I kerogens are mainly marine algal derived and are the precursors to petroleum which is formed by further geochemical processing. Type II kerogens are from lakes and rivers. Type III kerogens are known as coal (Van Krevelan, 1993).

If the decomposition of organic matter is slowed so that macromolecules build up in the environment rather than being transformed to gas, then reducing reactions occur. Under reducing conditions the organic matter does not decay to carbon dioxide but forms peat, and, given sufficient time and pressure, brown and black coals. As expected, the carbohydrate carbon is first to go and this can be followed by high resolution solid state NMR (Figure 3). The reductive transformation of carbohydrates is complex and is not understood but a strong possibility exists that furans are formed. On reduction carbon and methane alone are not formed but coals. Coals are not carbon, nor are they unmodified plant matter. During reductive transformation of lignin, bridging groups between aromatic rings are formed. On further geological transformation from brown to black coal these bridging groups are lost (Figure 4) and the aromatic rings become less substituted until the product has about 89% carbon content. On further reduction, substantial cross linking occurs to form anthracite and then graphite (Wilson et al., 1984).



200 100 Chemical Shift ppm

Fig. 3. 13 C solid state nuclear magnetic resonance spectra of fossil woods as a function of rank. The uppermost spectrum show carbohydrate resonances at 76 and 102 ppm or thereabouts as the largest two peaks. With increasing rank these are removed. The subbituminous wood (third spectrum) shows only trace amounts of carbohydrate. The lowest three spectra are from wood that is of bituminous coal rank. Note the high aliphatic carbon content centering around 30–40 ppm.

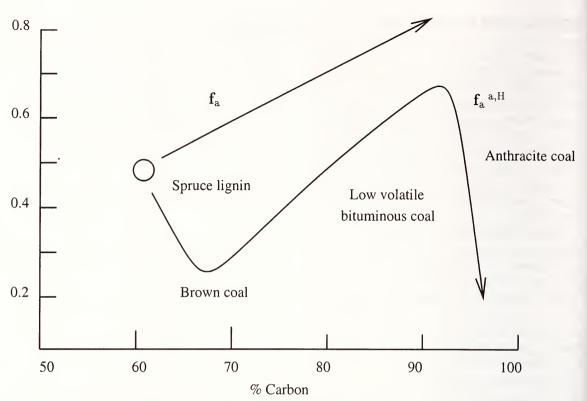


Fig. 4. Diagram to illustrate the effects that occur during coalification. Aromaticity f_a increases but the ring substitution parameter $f_a^{a,H}$ first decreases and then increases before decreasing again.

OXIDATION PRODUCTS

The loose term "humic material" is used to identify products formed under oxidising conditions. Humic materials have a number of beneficial roles in nature. They contain considerable amounts of carboxylic acid functionality, and aquatic humic materials being water soluble, have particularly high carboxylic acid contents. Some aquatic humic materials contain as much as 33% of their carbon in carboxylic acid groups (Wilson, 1987). Such structures are little more than zipped-up carbon dioxide units and it is not surprising that they are such vociferous chelating agents and can be responsible for the transport of a wide range of metal ions in soils and waters. Humic materials affect the availability of a wide range of cations and hence fertility. Their chelating role is significant in preventing run off of cations. Hence humic materials allow soils to store useful cations.

(Stevenson, 1982). Their nutrient value however is restricted to slow release of nitrogen and phosphorus.

Nevertheless, humic materials are not always beneficial in industrial processing. In water they generate colour and affect taste and hence are removed during purification. The removal process can generate chloroform, which is known to be a liver carcinogen and can be present in processed waters in small amounts (Hanna et al., 1991). Furthermore, because of their chelating ability any industrial process that involves surface activity can be inhibited by humic materials. Thus they are very important in alumina processing from bauxite with sodium hydroxide. During the conversion of AlO_4^- to $Al_2O_3 \cdot 3H_2O$, the AlO_4^- ion is converted to octahedral coordination by polymerisation and addition of water groups. Humic materials interfere in this process by chelating across building sites, thereby inhibiting polymerisation and

precipitation. They also inhibit the removal of oxalate, the main degradation product after extensive oxidation (Wilson et al., 1999).

The oxidative transformation of carbohydrates results in carbon dioxide, but during this process carbohydrates are rapidly consumed by microorganisms, which on death leave much of the carbon as polymethylene, presumably derived from the microorganism cell walls. A nice way to demonstrate this (Baldock et al., 1990) is by placing ¹³C labeled glucose on a soil, and showing that the labeled carbon ends up as $(CH_2)_n$. These are also the thermal transformation products in forest fires. Carbohydrates disappear rapidly on reduction and are not present in Type I, II or III kerogens (Wilson et al., 1987) (Figure 3).

Since lignin is a major component of most but not all decaying vegetation, its transformation is also important. Depending on origin, lignin (Figure 1) may contain syringyl as well as guaiacyl and parahydroxy phenol units. During oxidative decomposition the phenolic ether linkages are believed to be broken. The resulting monohydroxy and dihydroxyphenols are believed to be relatively stable but the trihydroxyphenols can rearrange and the aryl ring can be cleaved. The authors were most surprised to find that aliphatic components are formed in this process including aliphatic carboxylic acids (Pang et al., 1990).

The eventual fate of another major plant component, proteins, is unknown. However substantial amounts of nitrogen heterocycles are found in soils and many of these do not derive from DNA or pigments (Stevenson, 1982). Of course most of the protein nitrogen can be assimilated by microorganisms as amino acids and in oxidised form as nitrates and nitrites. However in due course this nitrogen also must eventually become incorporated in complex molecules or lost to the atmosphere as NH_3 , N_2O , or other gases.

Pigments are of significant interest. They yield phytol which can be transformed under reducing conditions to phytane or lose one carbon atom to form pristane in highly oxidising environments (Figure 2). Hence the pristane to phytane ratio is very useful for determining the degree of oxidation of the sediments (Didyk et al. 1978).

VEGETATION TYPE

Not surprisingly humic structure depends on vegetation type. When lignin is present the product will be quite different from that formed when it is absent. Thus Antarctic humic materials derived from moss are different from those found in dense forests (Wilson et al., 1986). Normally material formed under oak (angiosperm vegetation) differ from that formed under pine (gymnosperm vegetation) because the lignin differs. Thus the origin of the humic material can often be recognised from the macrovegetation on the soil. However if the turnover of microvegetation is more important than that of macrovegetation, microvegetation can be the major contribution to humic material and the lignin origin is unclear from examining the types of trees on the soil (Amalfitano et al., 1995).

In the absence of other factors it is possible to draw illustrative contour plots which demonstrate the effect of climate and hence microbiological activity and input vegetation on the organic matter composition produced (Wilson, 1987) (Figure 5). In principle with increased biological activity, O-alkyl carbon (as in carbohydrates) is less stable than aromatic matter which in turn is less stable than aliphatic chains. As more oxidation occurs more carboxylic carbon is also formed.

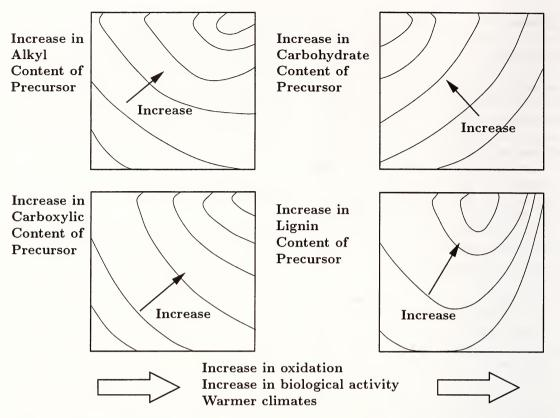


Fig. 5. Diagram to illustrate the change in functional group content of humic material with functional group content of precursor vegetation and microbiological activity.

GEOCHEMICAL PHENOMENA

Soils and sediments act via aluminosilicates and free oxides as chromatographic agents. Hence rainfall and soil composition can greatly affect the types of humic material present. In many soils organic matter is washed through the profile and behaves like eluent from a column used in chromatography. Just as in conventional chromatography, it collects on the column a distance from the initial elution point. This is normally in the B horizon of a soil, and is, in effect, a chromatographic fraction. Under rainfall some humic materials are washed into streams and rivers. That is, they are fully eluted. The process actually fractionates the organic matter.

The pH and E_h (a measure of the reduction potential) of the soil or sediment can be critical in affecting both the microbiological content as well as the potential for organic substances to be degraded or polymerised. Temperature is important here since it affects transformation rates, but temperature is most significant in fire formation. Fires are common in forests. Fire can affect the composition of humic materials by producing chars of high molecular weight polycyclic hydrocarbons (Skjemstad et al., 1996).

RESYNTHESIS

Not much is known about events immediately after decomposition. Early theories proposed that even under reducing conditions macromolecules were broken down into some sort of organic soup which was then transformed, by addition reactions, to new substances unrecognisable as original plant material. Under reducing conditions this is almost certainly now known not to be true, and it is believed many of the original macromolecules are polymerised, with and without smaller molecular weight coreactant material. Under oxidation, the situation is much more complex; probably here initial decomposition is more important, but the degree of repolymerisation is unknown and the amount of direct polymerisation has not been established. (Figure 6).

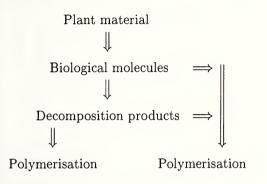


Fig. 6. Polymerisation mechanisms.

HOST-GUEST STRUCTURE

It is clear that a myriad of chemical compounds of different molecular weights compose the organic mixture that makes up the organic matter. Many have extremely high molecular weight. Values for some components as high as 300,000 Daltons have been recorded. It is also clear that this material is intimately bound with structures of relatively low molecular weight. Material of molecular weights of 50,000 Daltons or greater will have voids in its packing quite capable of occluding smaller molecular weight material, so that the smaller material are in fact guests. For organic matter produced in reducing environments ¹H NMR evidence was proposed (Given and Marzec, 1988) to show the existence of two groups of molecules in bituminous coals with different molecular rigidities, i.e. rigid large hosts and smaller mobile guests. Evidence for a similar structure for brown coals or lignites is based on solubility and reactivity grounds as proposed by Professor Jackson and his group at Monash University (Redlich et al. 1985). Hence it is not surprising that we have also found similar evidence for structures produced under oxidising environments.

A good example of this evidence comes from organic matter associated with bauxite which becomes soluble in sodium hydroxide used in the process for producing alumina from bauxite. Despite attempts to remove low molecular weight organic matter by dialysis, specific molecular weight fractions are obtained which still contain low molecular weight organic matter. In differential thermal analysis studies on various dialysed high molecular weight (>25,000 Da) fractions, the loss of mass up to 200°C was attributed to loss of volatile organics as well as surface and bound water (Smeulders et al., 2000). These molecules are trapped in the macromolecular matrix. This mass loss was found to be between 9.3% and 17.6%, depending on which fraction was being examined.

If the amount of water and volatile organics adsorbed on a humic extract solid is calculated and compared with that calculated by summing the amount for each molecular weight fractions adjusted for mass, the numbers differ. This shows that the water and volatile organic holding capacity for the different fractions changes when the different molecular weight materials are separated. It suggests that the various humic molecular weight fractions agglomerate together in structures where some water or volatile organic binding sites on each humic substance are held by other humic species.

This is depicted in Figure 7 (left side), where both water and small organic volatiles (circles) occupy binding sites and the bound molecules can bridge macromolecules (rectangles). After separation by dialysis (Figure 7, right side) the large molecules are separated and this process generates more sites for adsorption of small molecules. Thus the water and volatile content of the unseparated material is not the same as the mass weighted sum of the water content of the separated materials. Mass loss data expressed as first derivative plots (differential thermal gravimetric analysis, (DTG, Figure 8), indicates temperatures at which rapid mass loss occurs which allows further information to be gathered. Such plots also show that secondary volatile material is present which gives superimposed inflections in DTG plots.

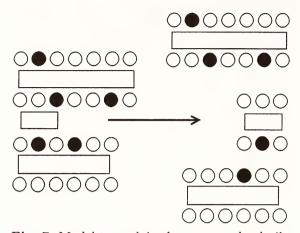


Fig. 7. Model to explain the water and volatile holding capacity of humic substances before and after fractionation. Rectangles = humic substance, length equivalent to molecular weight, \circ = water, \bullet = organic volatile. The arrow represents the process of dialysis.

With pure compounds enthalpies can assist in identification. However, thermal events are not discrete for geo-organic matter since a variety of materials may be volatilising at the same time or changing phase in some other way. Since the Δ H of vaporisation of water is known (44 kJ mol⁻¹) (Aylward and Findlay, 1991) it should be possible to determine whether the thermal events at lower temperatures are due to loss of water or not.

It is difficult to obtain accurate values for endotherms for individual events but those below 250°C can be summed. Fractionated material produces two separate endotherms at 140°C and 210°C ($\Delta H = 21.69 \text{ kJ mol}^{-1}$ if calculated as water). This is a lot lower than that expected for water ($\Delta H = 44 \text{ kJ mol}^{-1}$). Moreover a further endotherm was observed at about 250°C-272°C (see arrow Figure 9), a temperature unlikely to be due to volatilisation of bound water, and an event, which in any case, has an inappropriate ΔH . Thus there is considerable evidence for volatile material other than water being present from enthalpy data. All events are endothermic up to 250°C as expected for evaporation and are not decarboxylation reactions as they proceed well above 250°C (Vassallo and Attalla, 1992; Leinweber and Schulten, 1992). This is additional evidence that the events are evaporations which arise from trapped species and not decompositions. However, it is shown below that most of the trapped species can only be removed by methylation.

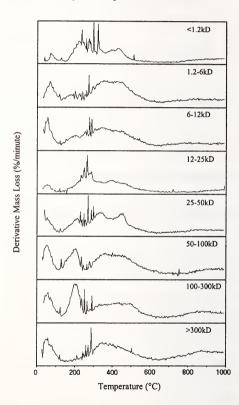


Fig. 8. Differential thermal gravimetric analysis (DTG) plots of humic molecular weight fractions

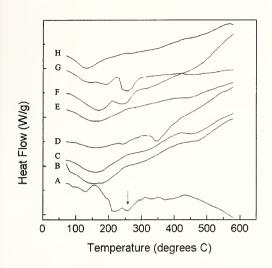


Fig. 9. Modulated Differential Scanning Calorimetry plots for humic molecular weight fractions. A = <1.2 kD; B = 1.2-6 kD; C = 6-12 kD; D = 12-25 kD; E = 25-50 kD; F = 50-100 kD; G = 100-300 kD; H = >300 kD.

¹H and ¹³C NMR analysis of molecular weight fractionated material is very useful in supporting this proposition. Discrete resonances should not be observed for macromolecules, yet they are seen in high molecular weight fractions. In larger molecular weight fractions these are almost all confined to the aliphatic region. The ¹H NMR spectrum of all fractions of molecular weight greater than 25 kD fraction showed few discrete resonances in the aromatic region. These fractions appear to form molecular aggregates with alkanes and aliphatic fatty acids. Discrete aromatic resonances were not seen for >300 kD molecular weight fractions indicating the absence of small aromatic compounds in this fraction.

Two dimensional heteronuclear multiple quantum correlation and homonuclear chemical shift correlation spectroscopy (COSY) NMR analysis (Ruiz-Cabello et al. 1992; von Kienlin et al., 1991; Wilker et al., 1993) allowed some further information to be deduced about the fractions and identified some guests. The results from heteronuclear correlation analysis show several strong couplings in the aromatic region of the spectrum. Coupling in the aromatic region was observed between the carbon at 129.50 ppm with the proton at 8.08 ppm. The ¹H and ¹³C chemical shifts suggest the compound to be benzene-1,4-dicarboxylic acid. The ¹³C resonance at 120.49 ppm was strongly coupled to the aromatic proton at 7.55 ppm, and the carbon at 121.39 ppm was coupled to the proton at 7.96 ppm. The ¹H and ¹³C chemical shifts suggest the compound to be 5methylbenzene-1,3-dicarboxylic acid.

In the COSY aliphatic spectrum coupling was observed in the aliphatic region, with the protons in the triplet at 3.20 ppm (J = 7.6 Hz) being coupled to the protons in a quintet at 2.10 ppm (J=7.6 Hz). Integration, coupling and location of the resonances indicate that the compound contains a three-carbon alkyl chain attached to highly electronegative functional groups at each end with the two CH₂ groups adjacent to the electron withdrawing groups being equivalent. This ¹H NMR data is thus consistent with the compound 1,5-diphenylpentan-1,5-dione.

Several couplings were observed between protons in the aromatic region. The proton at 7.96 ppm is coupled to the strong resonance at 7.55 ppm (unresolved doublet, J = 1.4 Hz). A J coupling of 1.4 Hz suggests meta coupling. Hence the results indicate that the protons are located meta to one-another in different chemical environments on the same aromatic ring. The coupled protons located at 7.55 ppm and 7.96 ppm were the same protons observed in the ¹H-¹³C 2-D NMR spectrum. The integration results show that there are twice as many protons at 7.55 ppm as there are at 7.96 The small coupling constant, integrappm. tion results, and the chemical shifts, like the heteronuclear correlation experiment, also suggest that 5-methylbenzene-1,3-dicarboxylic acid is present in the 12-25 kD fraction.

If the fractions are methylated with tetramethyl ammonium hydroxide (TMAH) (Hatcher et al., 1995) and analysed by GC/MS a wide variety of compounds were identified including benzenecarboxylic acids, n-alkanes, and fatty acids. These three families of compounds represented the majority of the compounds released by the fractions. Many of the compounds released from the Bayer organic fractions by methylation were analysed as methyl esters, particularly the fatty acids and benzenecarboxylic acids.

A typical GC/MS chromatograph of the methylated Bayer organic fractions is shown in Figure 10. The chromatogram shows the large number of compounds released from the molecular weight fractions when they are methylated. Methylation with TMAH acts to release small molecules trapped in the macromolecules by forming esters and ethers with carboxylic and phenolic groups respectively, thereby breaking the hydrogen bonding that holds the molecules in place. Without methylation the molecules are held tightly in the macromolecules matrix. When the unmethylated fractions are analysed by GC/MS no small molecules are detected (Figure 10A), only the internal standard (C_{20}) is identified. This result indicates that the small molecules are tightly hydrogen bonded in the macromolecule structures by forming molecular aggregates.

With methylation n-alkanes were identified in the chromatograms with carbon chain lengths ranging from C_{11} to C_{29} . n-Alkanes are derived from algal, microbial and higher plant sources. The distribution of the n-alkanes in these fractions suggests that they were derived from the waxes of higher plants.

Fatty acids were found to be one of the main chemical classes released by the methylation of the Bayer organic fractions. Fatty acids with carbon chain lengths ranging from C_7 to C_{22} were identified as products of the fractions. Identified fatty acids were found to have both monocarboxylic and dicarboxylic acids on their structures as well as unsaturations in several of the products. Numerous C_{18} isomers were identified as products from the organic fractions. Numerous substituted benzene mono- and dicarboxylic acid compounds were identified as methylation products from the Bayer organic



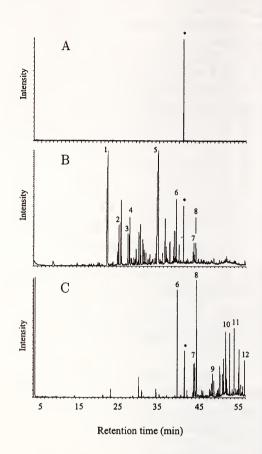


Fig. GC/MS spectra of molecular 10. weight fractions A) before methylation B) after methylation of low molecular weight humic material (<1.2 kD) and C) after methylation of high molecular weight humic material (100-300 kD). The numbering of compounds is as follows: 1) 3-Methoxybenzoic acid methyl ester, 2) 1,4-Benzenedicarboxylic acid methyl ester, 3) 1,4-Benzenedicarboxylic acid dimethyl ester, 4) 1,3-Benzenedicarboxylic acid dimethyl ester, 5) 4-Hydroxy-2-methoxy-3,6,5trimethylbenzoic acid methyl ester, 6) Hexadecenoic acid methyl ester, 7) 7-Octadecenoic acid methyl ester, 8) 1-Octadecenoic acid methyl ester, 9) C23-Alkane, 10) C25-Alkane, 11) C27-Alkane, 12) C29-Alkane. * C20 internal standard.

It is not clear whether these host-guest complexes formed by these highly oxidised humic molecules also exist in solution. The deprotonated conjugate bases, phenoxide and carboxylate would not form strong hydrogen bonds under these conditions due to repulsion forces of similarly charged species under strongly basic conditions but under neutral pH they may still hydrogen bond. In either case, during precipitation intra molecular hydrogen and intermolecular hydrogen bonding may occur. In the process large molecular voids may be formed which could occlude other molecules. It may well be true that some of these occluded molecules also hydrogen bond but the presence of alkanes shows that for some molecules this is not always the case.

These host-guest interactions may occur in a variety of humic macromolecule compounds in the environment. It is also possible that the formation of these host-guest interactions through hydrogen bonding or physical entrapment trap other molecules including organic pollutants. While chelation of metal ions is important this may be a mechanism of breaking hydrogen-bonding intra- or intermolecular interactions which create voids or indeed a mechanism of forming other voids. Thus chelation may release guests or entrap others. The destruction of host-guest complexes might be expected to be achieved more readily than necessary for the breaking of covalent bonds. Indeed it has been demonstrated that UV radiation can degrade humic substances (Schmitt-Kopplin et al., 1998; Ong and Bisque, 1968; Havel et al., 1998; Fetsch et al., 1998; Frimmel 1998) rather than polymerise them. This reaction could be through oxidation of phenols to quinones, breaking hydrogen bonding and then subsequent release of small molecular weight guests.

SUGGESTIONS FOR FUTURE RESEARCH

Isotope ratio gas chromatography mass spectroscopy can lead to important information of the source of geo-organic compounds. A single compound can have a different isotope ratio depending on source or formation mechanism. Solid state 2 and 3 dimensional NMR will enlighten us further on coal and humic structure. New separation methodology is urgently needed.

REFERENCES

- Amalfitano, C., Quezada, R.A., Wilson M.A. & Hanna J.V. 1995. 'Structure of humic acids: A comparison with precursor litter from different vegetations using spectroscopic techniques', Soil Science, 159, 391-401.
- Aylward, G.H. & Findlay, T.J.V. 1991. SI CHEMICAL DATA. 3rd edn, J. Wiley and Sons, Sydney, Australia. 180pp.
- Baldock, J.A., Oades, J.M., Vassallo, A.M. & Wilson, M.A. 1990. 'Significance of Microbiological Activity in Soils as Demonstrated by Solid State ¹³C NMR', *Environmental Sci*ence and Technology, 24, 527–530.
- Didyk, D.M., Simonert, B.R.T., Brassell, S.C., Eglinton, G. 1978. 'Organic geochemical indicators of palaeoenvironmental conditions of sedimentation', *Nature*, **272**, 216–222.
- Fetsch, D., Hradilova, M., Peoa-Mendez, E.M. & Havel, J. 1998. 'Capillary Zone electrophoresis study of aggregation of Humic Substances', *Journal of Chromatography A*, 817, 313–323.
- Frimmel, F.H. 1998. 'Impact of light on the properties of aquatic natural organic matter', *Environment International*', 24, 559–571.
- Given, P.H. & Marzec, A. 1988. 'Protons of differing rotational mobility', *Fuel*, **67**, 242–243.
- Hanna, J.V., Johnson, W.D., Quezada, R.A., Wilson, M.A. & Xiao Qiao, L., 1991. 'Characterisation of aqueous humic substances before and after chlorination', *Environmental Science and Technology*', 25, 1160–1164.

- Hatcher, P.G., Nanny, M.A., Minard, R.D., Dible, S.D. & Carson, D.M. 1995. 'Comparison of two thermochemolytic methods for the analysis of lignin in decomposing gymnosperm wood: the CuO oxidation method and the method of thermochemolysis with tetramethylammonium hydroxide (TMAH)', Organic Geochemistry, 10, 881–888.
- Havel, J., Fetsch, D., Peoa-Mendez, E.M., Lubal, P. & Havli, J. 1998. 'Recent developments in humic acid characterisation. Acidobasic and complexation properties, separation and reliable fingerprints by capillary electrophoresis and MALDI-TOF mass spectrometry', Proceedings of the 9th International Meeting of the International Humic Substances Society, Adelaide, Australia, pp. 103-107.
- Leinweber, P. & Schulten, H.R. 1992. 'Differential thermal analysis, thermogravimetry and in source pyrolysis-mass spectrometry studies on the formation of soil organic matter', *Thermochimica Acta*, **200**, 151–158.
- Ong, H.L. & Bisque, R.E. 1968. 'Coagulation of humic colloids by metal ions', *Soil Science*, 106, 220–224.
- Pang, L.S.K., Vassallo, A.M. & Wilson, M.A. 1990. 'Chemistry of Alkali Extraction of Brown Coals. Part I, Kinetics and Characterisation', Organic Geochemistry, 16, 853–864.
- Redlich, P.J., Jackson W.R. & Larkins F. P. 1985. 'Hydrogenation of brown coal Part 9. Physical characterisation and liquefaction potential of Australian Coals', *Fuel*, 64, 1383– 1389.
- Ruiz-Cabello, J., Vuister, G.W., Moonen, C.T.W., van Gelderen, P., Cohen, J.S. & van Zijl, P.C.M. 1992. 'Gradient enhanced heteronuclear correlation spectroscopy. Theory and experimental aspects', *Journal of Magnetic Resonance*, **100**, 282–302.
- Saiz-Jimenez, C. & de Leeuw, J.W. 1986. 'Chemical characterisation of soil organic matter fractions by analytical pyrolysis-gas

chromatography-mass spectrometry', Journal of Analytical and Applied Pyrolysis, **9**, 99– 119.

- Schmitt-Kopplin, P., Hertkorn, N., Schulten, H.R. & Kettrup, A. 1998. 'Structural changes in a dissolved soil humic acid during photochemical degradation under O2 and N2 atmospheres', *Environmental Science and Tech*nology, **32**, 2531-2541.
- Sihombing, R., Greenwood, P.F., Wilson, M. A. & Hanna, J.V. 1996. 'Composition of size exclusion fractions of swamp water humic and fulvic acids as measured by solid state NMR and pyrolysis-gas chromatography-mass spectrometry', Organic Geochemistry, 24, 859– 869.
- Skjemstad, J.O., Clark, P., Taylor, J.A., Oades, J.M. & McClure S.G. 1996. 'Chemistry and nature of protected carbon in soil', *Australian Journal of Soil Research*, 34, 251–271.
- Smeulders, D.E., Wilson, M.A., Patney, H. & Armstrong, L., 2000. 'Structure of Molecular Weight Fractions of Bayer Humic Substances; II. Pyrolysis Behavior of High Temperature Products', *Industrial and Engineering Chemistry*. In press.
- Swift, R.S. 1989. 'Basic Concepts and Techniques', in HUMIC SUBSTANCES II. Haynes, Swift, MacCarthy and Malcolm (Editors), Wiley and Sons (London), Ch 15, pp. 449–467.
- Stevenson, F.J. 1982. HUMUS CHEMISTRY, GEN-ESIS, COMPOSITION, REACTIONS, New York, USA
- Tissot, B.P. & Welte, D.H. 1984. PETROLEUM FORMATION AND OCCURRENCE, Springer-Verlag, New York, 2nd edn, pp. 699.
- Van Krevelen, D.W. 1993. COAL, 3rd edn; Elsevier, Amsterdam, pp. 1065.

- Vassallo, A.M. & Attalla, M.I. 1992. 'Studies of thermal transformations of fulvic acids using Fourier transform-infrared emission spectroscopy', Journal of Analytical and Applied Pyrolysis, 23, 73–79.
- von Kienlin, M., Moonen, C.T.W., van der Toorn, A. & van Zijl, P.C.M. 1991. 'Rapid recording of solvent suppressed 2D COSY spectra with inherent quadrature detection using pulsed field gradients', *Journal of Magnetic Resonance*, **93**, 423–429.
- Wilker, W., Leibfritz, D., Kerssebaum, R. & Bernel, W. 1993. 'Gradient selection in inverse heteronuclear correlation spectroscopy', *Magnetic Resonance in Chemistry*, **31**, 287– 292.
- Wilson, M.A., Alemany, L.B., Pugmire, R.J.,
 Woolfenden, W.R., Given P.H., Grant, D.M.
 & Karas, J. 1984. 'Carbon Distribution in Coals and Coal Macerals as determined by CP/MAS ¹³C NMR Studies', Analytical Chemistry, 56, 933–944.
- Wilson, M.A., Goh, K.M., Vassallo, A.M., Collin P.J. & Greenfield L. 1986. 'Origins of Humus Variation', Organic Geochemistry, 9, 225–231.
- Wilson, M.A. 1987. NMR TECHNIQUES AND APPLICATIONS IN GEOCHEMISTRY AND SOIL CHEMISTRY, Pergamon Press Oxford. pp. 353.

Wilson, M.A., Perry, G.J., Verheyens, T.V.,

Vassallo, A.M. & Hill, R.S., 1987. 'Selective loss of carbohydrates from plant remains during coalification', *Organic Geochemistry*, **11**, 265–272.

- Wilson, M.A., Hanna, J.V., Cole-Clarke, P.A. Greenwood, P.F. & Willett, G.D., 1992. 'Structure and Reactivity of Latrobe Valley Resinites Characterisation of fractions separated on the basis of colour', *Fuel*, **71**, 1097– 1104.
- Wilson, M.A., Ellis, A.V., Lee, G.S.H., Rose, H.R., Xiao Qiao, L. & Young, B.R. 1999. 'Structure of molecular weight fractions of Bayer humic substances. 1. Low temperature products', *Industrial and Engineering Chemistry Research*, 38, 4663–4674.

Michael A. Wilson^{*}, G.S. Kamali Kannangara and Damien E. Smeulders', Department of Chemistry, Materials and Forensic Science, University of Technology, Sydney PO Box 123 Broadway NSW 2007, Australia * Author for correspondence.

This paper is based on the 32^{nd} Liversidge Lecture presented before the Royal Society of New South Wales on the 5th July 2000 by Professor Michael A. Wilson.

Manuscript received 17.8.2000

Minerals of the Queen Sally Mine, North-west Queensland

VERA MUNRO-SMITH, ANTHONY R. RAMSDEN, JAMES L. SHARPE & PETER A. WILLIAMS

Abstract: The Queen Sally deposit is located near Kajabbi, north-west Queensland. Primary cobalt mineralization comprises cobaltite and glaucodot, an assemblage that is consistent with a hydrothermal origin, possibly associated with the emplacement of the nearby Naraku granite. Oxidized cobalt mineralization consists of cobaltian calcite, erythrite and heterogenite-2H, which is unusual in that it carries up to 2.2% by weight of vanadium. Oxidation of V³⁺ in the lattice to V⁴⁺ may explain an early report of "blue" erythrite in the oxidized zone of the deposit.

INTRODUCTION

The Queen Sally cobalt deposit, discovered in 1922 (Anon., 1923), is situated (54411280E 7779010N) near Sally Creek, a tributary of Cabbage Tree Creek, some 4 km east of the now abandoned Cloncurry-Dobbyn railway line and approximately 13 km south-east of Kajabbi, north-west Queensland. It is one of only three mines (together with Mount Cobalt and the Success) to have recorded production of cobalt in the Mt Isa Block (Carter et al. 1961). There is little mention of the mineralogy of the Queen Sally deposit in the literature but Rayner (1938) reported the occurrence of erythrite, cobaltite, malachite, azurite, chrysocolla and a cobaltiferous "black oxide." We have had occasion to re-examine the deposit, as part of a more extensive study of the geochemistry of cobalt in the Mt Isa Block.

GEOLOGY

The ore deposit occupies a sub-vertical shear striking 155° in foliated quartzite adjacent to a narrow limestone bed, associated with crosscutting acid pegmatite veins (quartz + orthoclase + tourmaline). Hornblende schists surround these units, and these are intruded by granite to the east and north-east (Rayner, 1938). Mine workings consist of two shafts c. 20 m deep and several shallow pits. Primary mineralisation is confined to the pink and green stained foliated quartzite, which is well exposed in the northern shaft, and erythrite is common on a nearby cobbing floor. Quartzite on the dump carries a considerable amount of calcite, some of which is cobaltian. Careful examination of the dumps revealed an abundance of heterogenite in oxidized material and the quartzite on the dump around the southern shaft carries patches of gossan associated with scorodite, erythrite and minor secondary copper minerals.

ANALYTICAL METHODS

Polished sections of primary mineralisation and material bearing crystalline heterogenite were inspected by reflected light microscopy and then carbon coated and analysed using a JEOL JXA-8600 electron microprobe, with a beam current of 20 nA. Three wavelength dispersive spectrometers, controlled by JEOL software, and an energy dispersive spectrometer controlled by Moran Scientific software were employed for the analyses, which were calibrated against kaersutite, marcasite and pure metal standards. X-ray powder diffraction measurements were used to identify individual phases and were carried out with a Philips PW1925-20 powder diffractometer using CuK α radiation.

MINERALOGY

A list of all minerals identified in the deposit is given in Table 1. Some of the occurrences and assemblages are worthy of separate comment.

PRIMARY MINERALS

Cobaltite (analysis 3, Table 2) and related sulfosalts are the most common primary metalliferous minerals. Cobaltite, which occurs massive, in stringers and veins and as disseminated euhedral grains, is commonly associated with chalcopyrite, pyrrhotite (inclusions of which in cobaltite carry some 0.8% Co; analysis 13, Table 2), arsenopyrite, pyrite and glaucodot. Disseminated pyrite crystals are embedded in arsenopyrite and cobaltite, and pyrite is an early formed mineral (as judged by textural relationships), that contains only minor amounts of Co. Covellite carrying trace amounts of Co (analvsis 15. Table 2) and chalcocite invade fractures in the primary sulfides where they have been supergene enriched. Fine-grained glaucodot commonly fills cracks in cobaltite and pyrrhotite. The arsenopyrite (analysis 6, Table 2) carries only a trace of cobalt. Chalcopyrite occurs as crystals up to 2 mm across in the foliated quartzite, in veins, as inclusions in cobaltite, and in association with pyrrhotite, included galena blebs and veinlets and disseminated subhedral to euhedral 40 micron crystals of low-iron sphalerite. Analyses of chalcopyrite (analyses 1 & 2, Table 2) indicate at least two generations of mineralisation, one carrying higher amounts of Co than the other. Negligible amounts of Ni are present in this or any other analysed phase. Pyrrhotite inclusions in cobaltite are associated with chalcopyrite and glaucodot. Early molybdenite crystals embedded in cobaltite reach 20 microns in size.

This assemblage is indicative of mesother-

mal to hypothermal regimes (Park and MacDiarmid, 1970; Vaughan and Craig, 1978), and is consistent with the geological setting. Further, the primary mineralisation is compatible with acid hydrothermal activity, in common with other related deposits of the eastern section of the Mt Isa Block (Nisbet et al. 1983; Wyborn, 1998) and points to the nearby Naraku granite of the Eastern Fold Belt (Perkins and Wyborn, 1998) as the source of the metals. Some of the accessory minerals identified in the lode lend support to this kind of origin, as does the composition of the pegmatite intrusions nearby (Rayner, 1938).

Analyses of cobaltite and glaucodot (analyses 3–5, Table 2) reinforce a number of these conclusions. Two generations of glaucodot are clearly represented in the deposit and both are compatable with temperatures of crystallisation of around 400–500°C, by reference to the geothermometer developed by Klemm (1965), whereas cobaltite analyses suggest a lower temperature of formation of around 200°C. Several pulses of primary mineralization occurred.

ERYTHRITE

Erythrite is the most conspicuous secondary mineral in the deposit and occurs as crusts of acicular crystals to 10 mm on quartzite and heterogenite. Of particular interest is the oxymoronic report of "an earthy blue mineral simulating azurite . . . it is an unusual form of the ordinary pink hydrous arseniate (erythrine)" from the Queen Sally (Saint-Smith, 1925). No material fitting such a description was identified. Dehydration of erythrite gives a blue product (Palache, et al. 1951) and it is perhaps possible that this was the origin of the earthy blue mineral noted by Saint-Smith. However, analyses of heterogenite suggest a more plausible explanation (see below).

Α.	Primary rock-form	ming and accessory minerals				
	Albite	$NaAlSi_3O_8$				
	Allanite	$(Ce,Ca,Y)_2(Al,Fe)_3(SiO_4)_3(OH)$				
	Biotite	$K(Mg,Fe^{2+})_3(Al,Fe^{3+})Si_3O_{10}(OH,F)_2$				
	Calcite	CaCO ₃				
	Epidote	$Ca_2(Fe,Al)_3(SiO_4)_3(OH)$				
	Fluorapatite	$Ca_5(PO_4)_3F$				
	Orthoclase	KAlSi ₃ O ₈				
	Quartz	SiO_2				
	Rutile	TiO_2				
	Titanite	CaTiSiO ₅				
	Zircon	ZrSiO_4				
B.	Primary metallic	minerals				
	Arsenopyrite	FeAsS				
	Chalcopyrite	$CuFeS_2$				
	Cobaltite	CoAsS				
	Galena	PbS				
	Glaucodot	(Co,Fe)AsS				
	Molybdenite	MoS_2				
	Pyrite	FeS_2				
	Pyrrhotite	FeS				
	Sphalerite	(Zn,Fe)S				
C.	Secondary minerals					
	Azurite	$Cu_3(CO_3)_2(OH)_2$				
	Chalcocite	Cu_2S				
	Conichalcite	$CaCu(AsO_4)(OH)$				
	Copper	Cu				
	Covellite	CuS				
	Ervthrite	$Co_2(AsO_4)_2 \cdot 8H_2O$				

CoveniteCusErythrite $Co_3(AsO_4)_2 \cdot 8H_2O$ GoethiteFeO(OH)Hematite Fe_2O_3 Heterogenite-2HCoO(OH)Malachite $Cu_2(CO_3)(OH)_2$ Scorodite $FeAsO_4 \cdot 2H_2O$

Table 1: Minerals of the Queen Sally deposit, with idealised formulae.

	1	2	3	4	5	6	7	8
As	< 0.05	< 0.05	43.7	51.0	46.6	45.1	45.16	
S	34.8	34.4	20.1	16.1	17.1	19.9	19.32	34.94
Fe	29.5	29.2	1.3	25.5	15.1	34.2		30.43
Co	< 0.05	1.6	34.1	9.2	20.1	0.1	35.52	
Ni	< 0.05	< 0.05	0.3	< 0.05	0.2	< 0.05		
Cu	34.7	33.3	< 0.05	< 0.05	< 0.05	< 0.05		34.63
\mathbf{Sb}	< 0.05	< 0.05	< 0.05	< 0.05	< 0.05	< 0.05		
Zn	< 0.05	< 0.05	< 0.05	< 0.05	< 0.05	< 0.05		
Total	99.0	98.5	99.5	101.8	100.1	99.3	100.00	100.00
	9	10	11	12	13	14	15	16
As	< 0.05		< 0.05		< 0.05		< 0.05	
S	32.3	32.90	54.0	53.45	38.3	36.47	30.1	33.54
Fe	2.4		46.7	46.55	59.4	63.53	0.5	
Co	0.1		0.2		0.8		0.2	
Ni	< 0.05		< 0.05		< 0.05		< 0.05	
Cu	0.7		< 0.05		< 0.05		70.3	66.46
\mathbf{Sb}	< 0.05		< 0.05		< 0.05		< 0.05	
Zn	64.3	67.10	< 0.05		< 0.05		< 0.05	
Total	99.8	100.00	100.9	100.00	98.5	100.00	101.1	100.00

Table 2: Analyses of primary ore minerals (wt%), Queen Sally mine. 1: Low-Co chalcopyrite, average of three analyses; 2: high-Co chalcopyrite, average of two analyses; 3: cobaltite, average of 16 analyses; 4: high-Fe glaucodot; 5: low-Fe glaucodot, average of 5 analyses; 6: arsenopyrite, average of 5 analyses; 7: calculated for CoAsS; 8: calculated for CuFeS₂; 9: sphalerite, average of two analyses; 10: calculated for ZnS; 11: pyrite, average of nine analyses; 12: calculated for FeS₂; 13: pyrrhotite, average of two analyses; 14: calculated for FeS; 15: covellite; 16: calculated for CuS. Values denoted as < 0.05 are not included in totals.

HETEROGENITE-2H

Heterogenite-2H (confirmed by X-ray diffraction) is very common in the dump and occurs as earthy slugs, masses and coatings, veins and stringers, as well as aggregates of plates up to 3 mm across; it was one of the main Co ore minerals of the deposit (Rayner, 1938). Microprobe analyses (Table) gave an Fe₂O₃ content of no more than 0.6% in the heterogenite, but analyses of crystalline heterogenite revealed unusually high V₂O₃ contents, up to 3.2% by weight. No other phase was detected by X-ray powder diffraction and thus it is concluded that the vanadium is substituted in the heterogenite lattice. Montroseite (VO(OH)), paramontroseite (VO₂) and goethite (FeO(OH)) are isomorphous, space group *Pbnm*, while heterogenite-2H is hexagonal, space group $P6_3/mmc$ (Anthony et al. 1997). While the structures of the CoO(OH) and VO(OH) end-members of the solid solution are different, there is no chemical reason which would serve to prohibit the substitution of some vanadium in the heterogenite lattice. We do not know the origin of the vanadium, and the geochemical association is unusual, although not unprecedented in the Mt Isa Block (Wyborn, 1998).

	1	2	3
Co ₂ O ₃	86.6	86.4	90.20
$\rm Fe_2O_3$	0.6	0.4	
V_2O_3	2.7	3.2	
H_2O (by difference)	10.1	9.8	9.80
Total	100.0	100.0	100.00

Table 3. Analyses of crystalline heterogenite, Queen Sally mine.

1: Heterogenite; idealised formula $(Co_{0.960}V_{0.033}Fe_{0.007})_{\Sigma 1.000}O(OH);$

2: Heterogenite; idealised formula $(Co_{0.957}V_{0.039}Fe)_{\Sigma 1.000}O(OH);$

3: calc. for CoO(OH).

Oxidation of low-iron montroseite involves oxidation of V^{3+} to V^{4+} accompanied by replacement of OH^- by O^{2-} to form blue paramontroseite (Forbes and Dubessy, 1988). Thus it seems possible that the earthy blue material mentioned by Saint-Smith (1925) was a surface coating of paramontroseite formed as a oxidation product of vanadium-rich heterogenite.

ACKNOWLEDGEMENTS

We wish to thank Curt Stocksiek for assistance with sample preparation and the operation of the X-ray diffractometer.

REFERENCES

- Anon., 1923. Discovery of Cobalt. Queensland Government Mining Journal, 24, 1.
- Anon., 1926. Queen Sally Cobalt Mine. Queensland Government Mining Journal, 27, 34.
- Anthony, J.W., Bideaux, R.A., Bladh, K.W. and Nichols, M.C., 1997. HANDBOOK OF MINERALOGY, Volume III, Mineral Data Publishing, Tucson.
- Carter, E.K., Brooks, J.H. and Walker, K.R., 1961. The Pre-Cambrian Mineral Belt of North-Western Queensland. Bureau of Mineral Resources Bulletin, 51.
- Forbes, P. and Dubessy, J., 1988. Characterization of fresh and altered montroseite

[V,Fe]OOH. A discussion of alteration processes. *Physics and Chemistry of Minerals*, **15**, 438i-445.

- Klemm, D.D., 1965. Synthesen und Analysen in den Dreiecksdiagrammen FeAsS- CoAsS-NiAsS und FeS₂-CoS₂-NiS₂. Neues Jahrbuch für Mineralogie, Abhandlungen, **103**, 205– 255.
- Nisbet, B.W., Devlin, S.P. and Joyce, P.J., 1983. Geology and suggested genesis of cobalt-tungsten mineralisation at Mt Cobalt, north-western Queensland. Proceedings of the Australasian Institute of Mining and Metallurgy, 287, 9-17.
- Palache, C., Berman, H. and Frondel, C., 1951. THE SYSTEM OF MINERALOGY, 7th ed., John Wiley and Sons, New York.
- Park, C.F. and MacDiarmid, R.A., 1970. ORE DEPOSITS, 2nd ed., W.H. Freeman and Company, San Francisco.
- Perkins, C. and Wyborn, L.A.I., 1998. Age of Cu-Au mineralisation, Cloncurry district, eastern Mt Isa Inlier, Queensland, as determined by ⁴⁰Ar/³⁹Ar dating. Australian Journal of Earth Sciences, 45, 233-246.
- Rayner, E.O., 1938. The cobalt deposits of the Cloncurry district. Aerial, Geological and Geophysical Survey of Northern Australia Report, 34, 1-28.
- Saint-Smith, E.C., 1925. Queen Sally Cobalt Mine, Koolamarra, Cloncurry Mineral Field.

Queensland Government Mining Journal, 26, 281.

- Vaughan, D.J. and Craig, J.R., 1978. MIN-ERAL CHEMISTRY OF METAL SUL-FIDES, Cambridge University Press, Cambridge.
- Wyborn, L., 1998. Younger ca 1500 Ma granites of the Williams and Naraku Batholiths, Cloncurry district, eastern Mt Isa Inlier: geochemistry, origin, metallogenic significance and exploration indicators. Australian Journal of Earth Sciences, 45, 397-411.

Vera Munro-Smith, Anthony R. Ramsden, James L. Sharpe & Peter A. Williams* * Author for correspondence.

School of Science, University of Western Sydney Nepean, P.O. Box 10, Kingswood, NSW 2747 Australia

Manuscript received 12.4.1999, received in final form 22.7.2000

Thesis Abstract: Physical Activity, the IGF-I Axis, and Body Composition in 55 to 75 Year-old Women

ROSS D. HANSEN

Abstract of a Thesis Submitted for the Degree of Doctor of Philosophy, University of Sydney, New South Wales, Australia.

Similar effects of human growth hormone (GH) deficiency and ageing on body composition suggest that age-related losses of bone and muscle mass and fat accumulation may be caused by reduced GH secretion.

The anabolic effects of GH are partly mediated by insulin-like growth factor-I (IGF-I), released by the liver and other tissues in response to pituitary GH secretion. As both GH and IGF-I increase acutely with exercise, stimulation of the GH/IGF-I axis represents a means whereby regular physical activity can attenuate or reverse the effects of age on bone, muscle and fat. Studies investigating this have, however, produced conflicting findings, and information on postmenopausal women is scarce.

This cross-sectional study investigated the relationships between habitual physical activity, IGF-I bioavailability and body composition in 53 healthy postmenopausal women aged 55 to 75 years. A subgroup of 28 women receiving oestrogen replacement therapy were included, to describe interactions between oestrogen and IGF-I. Subjects underwent a multicompartment body composition assessment to define water, protein, bone mineral, fat and muscle masses (Hansen et al, 1999). Habitual physical activity pattern was determined by a semi-structured interview. Fasting serum hormone levels (IGF-I, IGF binding protein-3, acidlabile sub-unit, and oestradiol) were determined by radio-immunoassay.

The subjects were representative of Caucasian women of the same age in regard to body composition, IGF-I status, and prevalence of habitual activity. Based on regular involvement in moderate to vigorous activity, the sample was stratified into high (n = 27) and low (n = 26) activity groups. The most common activities pursued were aerobic in nature, including walking, dancing, floor exercises and swimming. Significant (p<0.05) age-related declines were evident in bone, muscle, physical activity, and IGF-I axis parameters. There was some accumulation of central fat with advancing age. Protein, mineral and skeletal muscle fractions of fat-free mass showed an accelerated decline after 65 years of age. Although high activity subjects had relatively more bone and muscle, but less central adipose tissue, throughout the age range, they experienced similar overall rates of change with age to low activity subjects.

Multiple linear regression showed that advancing age, increased adiposity, and a high oestradiol level impacted negatively on IGF-I levels. Physical activity level was *not* a determinant of the IGF-I axis. As expected, oestradiol status and physical activity were both positive, independent predictors of bone mass. Adiposity was also a positive determinant of bone mass. Neither age nor IGF-I were predictors of bone parameters. Both age and physical activity were independent predictors of skeletal muscle mass, such that a highly active 70 year-old had on average the same skeletal muscle mass as a less active 56 year-old woman. However, IGF-I status was *not* related to muscle mass.

These data do not show a hypothesised positive relationship between habitual physical activity and serum IGF-I parameters, or between the IGF-I axis and body composition, in postmenopausal women. The most plausible explanation for this is that *localised* factors, such as target tissue production or modulation of IGF-I, are involved in mediating the effects of physical activity on bone and muscle. The interaction between oestradiol and IGF-I supports previous claims of a biphasic influence of oestrogen on IGF-I, whereby moderate serum oestradiol levels can increase, but high oestradiol levels can depress, IGF-I axis activity. This phenomenon should be further investigated in a longitudinal study.

The study provides strong evidence that moderate intensity, aerobic type activities can contribute significantly to the maintenance of bone and muscle in postmenopausal women. Such activities are generally acceptable to older women, and the age range studied is known to be characterised by progressive declines in bone and muscle status, with accompanying frailty and loss of independence. These activities should therefore confer significant benefits

Dr R.D. Hansen, Gastrointestinal Investigation Unit (11E), Royal North Shore Hospital, Pacific Highway, St Leonards, NSW, 2065 Australia email: hansen@med.usyd.edu.au

(Manuscript received 9-11-2000)

in terms of what has been coined "successful" ageing (Hansen et al, 2000) - that is, maintaining a high degree of functionality and independence in the latter part of one's life.

References

Hansen R.D., Raja C., Aslani A., Smith R.C. and Allen B.J., 1999. Determination of skeletal muscle and fat-free mass by nuclear and dual-energy x-ray absorptiometry methods in men and women aged 51 to 84 years. *Ameri*can Journal of Clinical Nutrition, **70**, 228–233.

Hansen R.D., Raja C. and Allen B.J., 2000. Total body protein in chronic diseases and in aging. Annals of the New York Academy of Sciences **904**, 345–352.

Mathematical and Computer Modelling of the Human Brain with Reference to Cortical Magnification and Dipole Source Localisation in the Visual Cortex

MONICA K. HURDAL

Abstract of Thesis Submitted for the Degree of Doctor of Philosophy, Queensland University of Technology, Brisbane, Queensland, Australia.

Mathematical and computer models are important tools that are available to investigate natural phenomena. They can be used to model many systems. In this thesis, mathematical models are developed, implemented and applied to research involving the human brain and in particular, the human visual cortex. The visual cortex constitutes a relatively large part of the cerebral cortex. It is often used in investigations of the human brain because conclusions regarding the visual cortex can be extended to other regions of the brain. Virtually all information from the visual system is recognised as first being processed by the primary visual cortex and is then passed to other regions of the brain involved in more complex processing.

The primary visual cortex has a retinoptic mapping in that one spot in the retinal visual field maps directly to a spot on the primary visual cortex. However, there is disagreement as to the amount of cortex that is allocated to the representation of central vision or other portions of the visual field. A mathematical formulation of this mapping is presented and mapping functions which transform the surface representing the retina to the surface representing the visual cortex are developed.

If the head is modelled as three concentric spherical shells and neural sources of brain activity are modelled as dipoles, then a mathematical model which incorporates biophysical properties can be used to estimate the loca-

tion of sources which generate a set of electrical potentials measured on the surface of the scalp. This model is known as dipole source localisation. The forward problem, which is the predication of a potential distribution due to a given electrical source is implemented, and the inverse problem, which is to determine a dipole source that is the best generator of a given potential distribution is solved in the least squares sense. Monte Carlo simulations and mathematical analysis show that the optimum reference electrode to use in dipole analysis is a weighted version of the common average electrode. Monte Carlo simulations are also used to investigate the accuracy of confidence regions surrounding the estimated dipole parameters.

Subsequently, a methodology for modelling a region of cortex from magnetic resonance images is developed. This methodology is applied to the calcarine fissure and surrounding grey matter to produce a three dimensional surface reconstruction of the visual cortex. This model is used to provide anatomical constraints in the dipole source localisation model. These models are then applied to visual evoked potential data obtained from an experiment which uses a chromatic grating stimulus. Results reveal that these mathematical and computer models, combined with imaging and experimental approaches, elicit new information and improved results in investigations of the human brain.

Dr. Monica Hurdal, Florida State University, Department of Mathematics, Tallahassee FL, USA 32306-4510 email: mhurdal@math.fsu.edu

(Manuscript received 11.01.2000)

Tectonic Evolution of the Marlborough Region, South Island, New Zealand

KAO MING-HUNG

Abstract of Thesis Submitted for the degree of Doctor of Philosophy University of Waikato, New Zealand.

The tectonic evolution of the Marlborough region has been studied by application of fission track thermo-chronology and finite element (FE) methods. The region lying within the Australian-Pacific plate boundary zone is considered to have a transcurrent fault system, known as the Marlborough Faults System (MFS). The MFS is viewed as comprising secondary transforms connecting the Hikurangi subduction margin with the main Alpine Fault oblique-slip boundary. This fault system appears to have developed sequentially towards the southeast during the past 5 million years.

Based on the principles of rock mechanics and FE method, the numerical modelling results reveal that the accommodation percentage of total displacements in Marlborough is about 85% of the total plate motion. The contour of instantaneous displacements estimated by the FE modelling can be compared to the topography of Marlborough. According to the results of the FE modelling cases, the main conclusions drawn are:

- A curved fault (the Alpine Fault) resulted from a change in the plate motion vector.
- The development of the MFS reflects the continuation of tectonic rotations.
- Three secondary faults may have developed within a short period of one another.
- Uplift movements still continue.
- A pre-existing fault offset of the Alpine Fault is not a unique result in the FE modelling.

The extremely young fission track ages (< 10 Ma) in the vicinity of the Alpine Fault bend

and Seaward Kaikoura Range coincide with the recent raid uplift/erosion in these areas. All the apatite ages indicate that the host rocks in Marlborough have experienced exposure to elevated temperatures in the zone of partial annealing for apatite, some of them having been reset. Except for the samples in the Marlborough Sounds region, zircon fission track ages are older than 119 Ma, reflecting that the host rocks of the samples have not experienced temperatures in the zircon partial annealing zone since the mid Cretaceous. Apatite fission track ages and mean lengths indicate that there are two major cooling events: one occurring from the early Miocene (20 Ma) and the other in the mid Cretaceous (100 Ma).

The largest amount of rock uplift (11.5 km) occurs in the area of the Alpine Fault bend. The amounts of rock uplift and denudation derived from the fission track parameters are in the range 0.7–11.5 km and 0.6–11.0 km, respectively. In the Seaward Kaikoura Range, high elevation coincides with large amounts of denudation. Compared with the region of continent-continent convergence to the south in Canterbury, the amounts of rock uplift and denudation in Marlborough are relatively small, revealing the differences between a fully developed continent-continent collision zone and the continental transform setting in Marlborough.


The horizontal movements determined by the FE modelling can be converted into vertical movements. Both the FE modelling and fission track results show that the pattern of vertical deformation is consistent with the topography in Marlborough. The FE modelling and fission track results reveal the character of the tectonic evolution of Marlborough and are a step towards its quantification. Ming-Hung Kao 182 Tramway Road Hamilton New Zealand

(Manuscript received 06.01.2000)

Journal & Proceedings of the Royal Society of New South Wales, Vol. 133, p. 97-105, 2000 ISSN OO35-9173/00/020097-9 \$4.00/1

Biographical Memoirs

Mark Oliphant, AC, KBE, DSc, FAA, FRS, FTS, HonDSc (*Melb,Birm*), HonLLD (*StAndr.*), MA, PhD (*Camb.*)



SIR MARK OLIPHANT A Great Australian Physicist and Philosopher (1901–2000)

Mark Oliphant, the Adelaide born nuclear physicist, thought carefully before he decided in 1949 to leave his established career in Birmingham and return, in 1950, to Australia and play a major role in the creation of the Australian National University, the establishment of the Research School of Physical Sciences, the founding of the Australian Academy of Science and the development of Canberra.

These new responsibilities left him little time to continue research, in the forefront of physics, such as he had done with Lord Rutherford in the Cavendish Laboratory at Cambridge. Work for which he was already famous and led to his election as a Fellow of the Royal Society in 1937, which, until his death on 14 July 2000, at the age of 98, made him the longest holder of a Fellowship of the Royal Society. His work with Rutherford in 1933 to 1935 had revealed the existence of tritium and helium three and demonstrated the release of energy in the fusion reaction when deuterons collided at high speed. Shortly before his death in 1937 Rutherford had proposed that Dr. Oliphant be offered the Poynting Chair of Physics at the University of Birmingham. Oliphant was reluctant to leave the then world centre of nuclear physics but was pleased to have the chance to 'run his own show'.

In Birmingham Oliphant decided to build a cyclotron to produce faster ions than any at the Cavendish Laboratory. It would be larger than the one invented by Prof. E.O. Lawrence at the University of California. Since the University could not provide the money needed, Prof. Oliphant sought grants from sponsors. Lord Nuffield gave the amount required. In October 1938 Lawrence provided details of the 60 inch diameter cyclotron that was under construction in Berkeley.

By November 1939 the 60 inch cyclotron at Berkeley was producing 10 million-electron-volt (MeV) protons and Lawrence was awarded the Nobel Prize in Physics. Writing to congratulate Prof. Lawrence, Prof. Oliphant said 'The Prize shows that the technical side of the subject is now recognised as of equal importance to the advances that follow from the use of these techniques'. This was the line Mark Oliphant followed for the rest of his scientific life, designing ever more powerful machines to shed light on the new questions that each advance raised.

Early in 1939 Oliphant was told of the need for powerful radio transmitters with a wavelength of ten centimetres or less for radio direction finding (RDF) equipment (later named radar by American engineers) small enough to fit into fighter aircraft. Because of Oliphant's experience and reputation his team at the Nuffield Laboratory won a contract with the Admiralty to identify or invent a suitable generator and detector of microwaves. Existing klystrons and magnetrons were low power laboratory devices. In November 1939 it was proposed to buid magnetrons with the tuning cavity cut into the inner copper walls of the valve was proposed. Professor Oliphant allocated the money required to build a demonstration unit. This worked well when tested in February 1940 and by June the first sealed-off magnetrons were available for use in RDF sets. Rapid improvements increased the power to 25 kW pulses so that an airborne set could detect the periscope of a submarine.

Prof. Oliphant concentrated on improving the design of klystrons, which were essential for the local oscillators in the heterodyne microwave receivers of the signals reflected from the target.

Thousands of magnetrons and klystrons were produced in England and then in USA where English designs were improved for use in American radar sets. Detailed information on the design and production was carried by Oliphant himself to America. He crossed the Atlantic several times in the empty, except for extra fuel tanks, bomb-bay of the aircraft.

On a trip in August 1941 he was asked to explore whether any attention had been given to reports from Britain on the use of uranium for the production of power and the possibility of producing a powerful bomb using U^{235} . He found that the Chairman of the 'Uranium Committee' had not read the reports nor distributed them to the committee. He saw that failure to act on the warning that a uranium fission bomb could be built might allow Germany time to do so. Deeply worried he contacted Ernest Lawrence to urge him to convince the 'Uranium Committee' and the USA Government to take immediate action on the production of U^{235} and the development of a fission bomb.

Oliphant also told Lawrence that research at Cambridge had shown that slow neutrons could convert uranium into a new element of atomic number 94 which could be easier to split than U^{235} , thus foreshadowing the possibility of a plutonium fission bomb.

When President Roosevelt, Prime Minister

Churchill and Prime Minister Mackenzie King met secretly in August 1943 to sign an agreement to share all work on the development of nuclear bombs, Dr. Oliphant took a leading role with the team from Britain. Now part of the Manhattan Project, he chose to work with Lawrence in Berkeley on the large scale electromagnet separation of the uranium isotopes. Based on the research at Berekely, the extremely large separators, 'Calutrons', were built at Oak Ridge, to process the uranium in which the proportion of U^{235} had been increased by gaseous diffusion.

The magnets of the calutrons contained over 50,000 tons of steel and since copper was required for other uses, the coils of the magnets were wound, at Oliphant request, with 14,000 tons of silver from Fort Knox. Dr. Oliphant was driven to work relentlessly by the fear that Germany would produce a nuclear bomb before the Allies did, and that England would be forced to surrender to Hitler. Even with the concerted effort of the scientists and industry the isotope separators did not produce much U^{235} until November 1944. It took until June 1945 to produce sufficient to construct a test explosive assembly.

Prof. Oliphant, now back in Birmingham, was informed of the success of the test on 16 July 1945, but having ceased work in the Manhattan Project he could not participate in the final debate on how the weapon would be used. Earlier in the program it was understood that, if and when a nuclear weapon was produced, its existence and devastating power would be demonstrated to the Axis Powers before it was used against a military target, unless the demonstration itself already had lead to a cease fire.

In July 1945 the war in Europe was over, Germany had not produced a nuclear bomb, and Japan had not built one. Many of the scientist with whom Prof. Oliphant had worked were opposed to what had been intended as a defensive safeguard being used as an offensive weapon against a target in a populated area. The act of doing so horrified Oliphant and branded America as the power which set the precedence of using such an inhumane weapon. Throughout the rest of his life Prof. Oliphant advocated, with Lord Russell and many others, effective international agreements and controls to prevent the construction of nuclear weapons.

No doubt Dr. Oliphant had done more than anyone to initiate and drive the effort to build a nuclear bomb before Germany. When that threat had passed the weapons had been used in a way that horrified Oliphant and most people. Early in 1946 the United Nations was to debate the international control of nuclear weapons at a session chaired by the Australian Minister for External Affairs, Dr. Herbert Evatt. Prime Minister Chiffley proposed that Oliphant become a technical adviser to the Australian delegation. When Russia proposed an agreement by all nations not to build nuclear weapons and dismantle all existing ones, Oliphant saw this as a way to stop the threat to mankind that he had helped to create. He, like only one or two others at the conference, knew that only two bombs existed and these could be dismantled and stored under international supervision. They could be reassembled in a few hours if the agreement was not being observed. After the production of the five bombs the production of the necessary isotopes had stopped due to technical problems. The chairman, Dr. Evatt and the conference did not support the Russian resolution and the arms race with the threat to all life on earth, that Oliphant feared, began.

With a depressing feeling of guilt for participating in the horrors of Hiroshima and Nagasaki Prof. Oliphant resumed his scientific career with typical enthusiasm and "innovativeness". Firstly, the cyclotron was to be finished, but more important to him was to find money for building such a machine to accelerate protons to velocities greater than any achieved or being attempted. While working on the Manhattan Project, he worked, in his spare time, on the design of an accelerator, now known as a proton synchrotron. In January 1945, while still in America, Oliphant wrote to the Head of the Tube Alloys project seeking money to build, in England, such a machine to accelerate protons to 1000 MeV. By July 1945 money had been allocated.

In 1944 Veksler published in Russia a paper on such an accelerator for protons and electrons, while in July 1945 in America, Edwin McMillan proposed the same principal for a machine, that he named a synchrotron, to accelerate electrons to 300 MeV. It seems that Veksler, McMillan and Oliphant had each independently invented this form of accelerator but Oliphant was the first to request and receive money to construct one.

In 1946 Prof. Oliphant was invited, as one of four highly qualified Australian academics who were working in England, to form an Academic Advisory Committee to work with the Interim Council of The Australian National University on the establishment of four research schools in this new university. The Advisers met monthly, in England, from August 1947 into 1948. Oliphant ensured that many of the features of the older English universities were adopted in the statutes of the new university and that the independent authority and responsibilities of the Directors of the research schools were established.

During 1947 Prof. Oliphant planned the Research School of Physical Sciences as he saw it and gave an estimate of the cost and running expenses for the first five years. These were high compared with the expenditure of the existing universities, but because of Oliphant's standing and Prime Minister Chifley's personal assessment of him, Chifley said whatever money was needed would be provided by the Government if Oliphant was the Director.

The dominant issue for Oliphant, when deciding to accept the Directorship, and for the Council when making the appointment was his plan to build a cyclo-synchrotron to accelerate protons to an energy of 2000 MeV (2 GeV), twice the energy of protons from the synchrotron that was being built to his design in Birmingham.

Prof. Oliphant obtained funding for the School based on the estimated cost of building the proposed accelerator and of providing for nuclear physics research using protons and deuterons with energy up to 1.2 MeV from an accelerator powered by a Cockcroft-Walton rectifier which was delivered in November 1951. Thus research, under Prof. Ernest Titterton, started long before building the cyclo-synchrotron started. Prof. Oliphant directed the rapid establishment of the Research School with the creation of Departments of Astronomy, Geophysics, Nuclear Physics, Radiochemistry and Theoretical Physics by October 1952.

By June 1953, when the synchrotron at Birmingham started operating, two others, whose construction started later, were in operation: the Cosmotron at Brookhaven accelerating protons to 3 GeV and the Bevatron at Berkeley reached 5 GeV by March 1954. Typically, Oliphant proposed an innovative change which made use of the work already done on parts of the cyclo-synchrotron to build a synchrotron to accelerate protons to 10.6 GeV. The very small staff, by world standards, set to work on the new proposal. But even with the appointment of extra staff and having made considerable progress by early 1961, it was decided that only the huge machine - a homopolar generator (HPG) with two 40 tonne rotors, being built to supply the 500 MJ of energy required to create the magnetic field for the synchrotron would be completed. The synchrotron, if built, would not accelerate protons to the energy of those from the machine that was under construction by CERN in Geneva and therefore work on it would stop.

The HPG would be able to generate pulses of current of 1 MA lasting one second, or other wave forms to a series of experiments which would probably include the study of plasma physics. The high energy pulses could be used to produce the high temperature plasma required for nuclear fusion such as observed for the first time by Lord Rutherford and Mark Oliphant when working in the Cavendish Laboratory in 1934. To prepare for this, a small group in Prof. Oliphant's Department started in 1958 to conduct experiment on the compression of plasmas.

The generator was completed by June 1962 using jets of sodium-potassium alloy (NaK), a metal that is liquid at room temperature, to carry the megamp current from the rotors to the output connections. One half of the machine was tested. It worked without fault supplying a peak current of 1.8 MA. Prof. Oliphant had considered it necessary to use liquid metal jets because experience with solid brushes indicated that the speed of the rotor surface and the massive current would destroy them. Because of the danger of handling NaK (it ignites and produces toxic smoke when exposed to air) and the complications it added to the design, operation and maintenance of the generator, a member of the HPG team decided to test brushes made from sintered copper with about one tenth graphite.

The conditions for the small scale tests matched those in the HPG and the results showed that the copper-graphite brushes could be used. The use of such brushes in the generator required unusual configurations and sophisticated mountings with actuators to apply them to the periphery of the four rotor disks for a few seconds longer than the duration of the pulse of current. They had to make continuous contact with an almost perfect surface moving in either direction at up to 40 m/s, and not be lifted or deflected by the powerful electromagnetic forces on the connections. The brushes were required to contact the rim of the 3.6 m diameter rotor disks in a close-packed ring of 864 brushes with contact face one centimetre square.

Sir Mark Oliphant (Marcus L.E. Oliphant had been created Knight Bachelor in January 1959) approved the redesign of the HPG using copper-graphite brushes and agreed to the cost involved. He designed new bearings more robust and less elaborate than those used previously. The new bearings and brushes were tested early in 1964 and worked very well. Sir Mark must have been relieved to see that the generator was now a reliable working machine which could perform as intended, however he did not comment on the success of copper-graphite brushes. In July 1963 he had resigned from the position of Director of the Research School of Physical Sciences to be able to devote more time to the Particle Physics Department. In July 1964 he resigned from the position of head of the Department. In an address thirteen years later - after the HPG had been used to power two high field magnets, the larger to 30 Tesla, the most powerful rail gun built to that time and the first tokamak to be built outside the USSR - he said about the brushes "Mr. Marshall has produced a remarkably successful solid-state collecting system, and for that we are very grateful."

Prof. Oliphant had often expressed disappointment at the time taken to complete the work, but he never complained that someone was not working hard enough. He accepted that his estimate of the time that would be required was wrong. He sometimes considered that this error was due to the person responsible making the design too complicated, too sophisticated, or unnecessarily well-made. After commenting to this effect, he would not veto the design but occasionally he would work on a simpler version himself. He was devoted to the maintenance of academic freedom.

As soon as a section of the design was finalised Oliphant would ensure that material and parts that would not be delivered promptly were ordered immediately. Work was rarely delayed because items were not on hand. Construction proceeded as fast as the small number of staff could do it, with no outside place to have the engineering done.

The HPG was used to power tokamaks for plasma research directed towards harnessing the power from the fusion reactions until December 1985 when it was dismantled. It remains the largest homopolar generator ever built. Beautifully engineered, reflecting the skills, ingenuity and perseverance of the men who built it, it was a remarkable achievement.

From 1950 to 1966 Prof. Oliphant did much more than just try to obtain a proton accelerator. A student, and then a member of staff of the Department of Nuclear Physics for most of that time, has written: "Other departments were established and well supported with staff and funds under his selfless guidance. It is testimony to the strength and diversity of the research vigour, within the school he founded, that non-completion of the accelerator had remarkably little effect on the perceptions of either the School or large scale research, to those outside it. While Oliphant's judgement may have been questioned, his scientific credentials, determination and loyalty to the ANU never were."

From the end of the war to the end of his life he spoke with his remarkable skill, authority, and confidence, both in public and personally to many Heads of State, against the manufacture of nuclear weapons and the threat to mankind if they were used. This cause received a major boost in 1955 when Bertrand Russell and Albert Einstein signed a manifesto on 'the tragic situation which confronts humanity' due to the possibility of a nuclear war. The Russell-Einstein Manifesto was signed by eleven world renowned scientists.

In July 1957 Lord Russell invited Oliphant and 21 other leading scientists from ten countries, including the United States, Britain, Russia and Japan, to a conference to debate the manifesto. The conference was hosted by the American millionaire Cyrus Eaton at his birthplace, Pugwash, a small fishing village in Nova Scotia, Canada. Thereafter, similar conferences known as Pugwash Conference on International Affairs were held annually in different countries. Oliphant attended most and by 1960 many governments recognised the independent attitude and constructive intentions of the Pugwash participants and the organisation.

In 1954 Prof. Oliphant initiated discussions by a group of renowned Australian scientists concerning the establishment of an Australian Academy of Science and when it was founded, he was elected "founding president".

In February 1968 Sir Mark Oliphant was asked by the Premier of South Australia, Donald A. Dunston, if he would agree to a recommendation to the Queen to appoint him Governor of South Australia. After being told that the role of Governor would not prevent him attending international science conferences, Sir Mark agreed . However, Dunston's government lost power and the new government did not agree to the appointment. In May 1970 Premier Dunston returned to office. Shortly later the incumbent Governor died and Sir Mark again was recommended to Buckingham palace. In December 1971 he was sworn in as Governor of South Australia.

As Governor Sir Mark performed his traditional duties with distinction but he continued to speak frankly about the injustice or mistakes he saw in our society. At the same time he used the opportunity to emphasise the need for peace, conservation of resources and species, the protection of the natural environment, the need to improve the conditions of our indigenous people and to respond justly to their request for land rights. In general his expressed views were endorsed by a majority of the population and most were pleased to have a Governor who was willing to speak out on important issues.

Sir Mark Oliphant (Ollie or MLO to his staff) was a modest man. At the end of the war he declined an award for his work on the development of magnetrons. He considered others working under him did more than he did to invent this device which made such a decisive contribution to winning the war.

In 1954, after 4 years in the ANU as the Director of the Research School of Physical Sciences and having taken the initiative in the establishment of the Australian Academy of Science, he considered himself 'a newcomer (the academic scene) to Australia'. This was his reason for declining, when asked if he would consent to a recommendation to the Queen that he be created a Knight Bachelor. Five years later when asked again he consented and so became a KBE in January 1959.

He was a quick thinker. In any debate he would put forward an idea. If a different idea with merit was then proposed he would quickly assess it and support it if he considered it better than his. For example when the cavity magnetron was proposed he provided the support required while he continued work on the development of klystrons. He was always thinking far ahead of the people working with him or for him, but he did not veto a proposal made by a colleague. He criticised it as a member of the team and accepted the group decision. If he felt strongly about an idea of his own he went ahead alone and invited others, who could do so, to join him.

All who worked with him were amazed at his broad knowledge of science and his grand expectations of what science could, and in time, would do. As the leader of a team he followed what he had learnt from his famous Professor and master, Lord Rutherford. Prof. Oliphant set the goals, allocated tasks with several options, and expected his men to make a choice and get on with it. Then followed frequent checks on progress and many suggestions to solve any problem.

He was kind and loyal to his staff. On one occasion when the question arose of continuing with a difficult but rewarding program that he had undertaken, he responded with the statement he could not agree to terminating the project and thereby dashing the hopes of the staff who had joined him.

He had great confidence in what science could do for humanity if mankind were cooperative and wise in applying it. To him no 'good idea' or importan⁺ goal was to difficult to implement. Persistence and careful thought would overcome all obstacles.

He was a persuasive speaker. Who else could have convinced the US Treasury to provide 14,000 tons of silver from their reserves to make the conductors for the magnetic isotope separators? His command of the English language was brilliant, unlike many of us with a scientific or technical bent.

He was a risk taker, but he would not risk Germany building the first atom bomb. He risked many bomber flights across the Atlantic; he risked harming his career in nuclear physics by going to Birmingham and again when coming to Australia; he consistently risked his standing and reputation with outspoken comments on issues that were important to him and knowing the merit and importance of what he had to say.

This led a colleague to remark, "One is old when you will no longer take a risk and on that measure Mark Oliphant will never grow old". He certainly did not grow old early.

Sir Mark Oliphant did not believe in a God that did or could influence life, behaviour, or well-being of people or the occurrence of natural events. He did consider the energy and the infinite extent in time and space of the universe a phenomenon the existence of which could not be explained by our present knowledge and as such was a godlike phenomenon. He did not believe there is life after death. He did considered 'life' was a wonderful and precious thing to be cared for most diligently. He was a vegetarian. He admitted that he had made mistakes, and some may hold them against him. He hoped he would not be remembered for them, but for what he had achieved for science.

After Lord Rutherford died in October 1937, Oliphant was asked, in March 1938, to address a memorial gathering at Trinity College, Dublin. His eulogy began:

'We have all endured the death of the greatest figure of our age.

Newton, Faraday, Maxwell, Kelvin, Rutherford...his name belongs with theirs. His pupils feel that they have lost more than a master. We have lost a friend, a confidante, a fatherly adviser. Indeed many of us feel we have lost a father'.

Now we have lost one of the sons who had followed the fatherly advice. During Oliphant's life he was too modest to agree that his name should be added to the list. Perhaps we could do so now.

Many of the dates and facts quoted above were confirmed by reference to the book 'Oliphant', published by Stewart Cockburn and David Ellyard in Association with Axiom Books Pty Ltd in 1981. The research for this book was most comprehensive and the results well documented. It contains much more information about the remarkable life of Sir Mark Oliphant. E.K.I.

Sir Mark Oliphant was elected Honorary Member of the Royal Society of New South Wales in 1948 and was awarded the Society's Cook Medal in 1974. He was born on 8th October 1901 and died on 14th July 2000.

JAMES LANGFORD GRIFFITH 1910–1999

James (Jim) Langford Griffith, a life member and past president of the Society, died on May 12, 1999 in retirement after a long and distinguished career in teaching, research and service to the Society. He was born in the Sydney suburb of Longueville on May 17, 1910 and attended North Sydney Boys High School proceeding to Sydney University where he first graduated B.Sc with first-class honours in mathematics (1931). He subsequently qualified for the awards of Dip.Ed and M.Sc and later the B.A. from that same institution. In those times, the N.S.W. Department of Education facilitated the university education of many able students inducting them into the N.S.W. high school teaching service. Jim served with the N.S.W. Department of Education from 1932 to 1945, and lectured at the Sydney (1938-39) and Armidale (1940-44 part-time) teachers' colleges. He became a Sydney Technical College lecturer in mathematics with the Department of Technical Education in 1946 and on the formation of the now University of New South Wales transferred to the new body. He remained with the University of N.S.W. until his retirement in 1974 as Associate Professor in the School of Mathematics

In the early days of the University he was largely responsible for the design of the many courses in mathematics, especially pure mathematics, and was, and remained, a key staff member. In those times there was no strong research tradition in some disciplines of the technical college schools. Jim has the distinction of championing research in pure mathematics in an institution otherwise having a strong applied bias. His research was concerned primarily with integral transform theory, most of his papers were published in the Society's *Journal and Proceedings* and he received the Ollé prize in 1964. He served as a consultant to the Australian Atomic Energy Commission 1967–71 and was Visiting Associate Professor at the University of Kansas 1964–65.

He joined the Society in 1952 and served on Council 1954–63, 1966–70, 1974–75, 1981– 83 and was Hon. Secretary 1955–57, 1966–68, Hon. Librarian 1981-85. He was President in 1958. His contribution to the Society cannot be overstated. He was a major influence over many years and served well into retirement. He was awarded the 1971 Society medal for his contributions to science, education and the Society.

His long and varied career provided him with numerous stories from the past. Many were unusual and often they were humorous, and he told them with great relish. He was always willing to share his long experience with both colleagues and students. He was survived for a time by his wife Elsie Anne, and by his daughter.

W.E.S.

JAMES LEE HERON 1939–2000

Mr James Lee Heron, a member of the Society since 1998, died on 23rd October 2000, aged 85. Jim Heron was born in Bundaberg, Queensland, and educated in Brisbane. At the outbreak of War in 1939 he, with a group of 20 other young Australians, joined the Royal Air Force to become a Pilot. He served throughout the War in Coastal Command, operating from airfields in the UK and in Iceland and recently published a history of those other 20 young Australians.

After the War James was accepted into the fledgling British Overseas Airways Corporation, and served as a Captain. On cessation of his flying years he served the airline in a number of senior administrative posts in post-colonial Africa and in Bangladesh.

James was an Upper Freeman of the London Guild of Air Pilots and Air Navigators, and an Associate of the Royal Aeronautical Society. He and his wife frequently attended lectures arranged by the Royal Society of NSW, both in the Southern Highlands and in Sydney.

D.R.

Council's Financial Report	Statement by Members of the Council
Your Council members submit the following financial statements of the Society for the year ended 31 December 1999.	In the opinion of the committee the financial statements: 1. present fairly the financial position of The Royal Society of New South Wales at 31 December 1999 and the results for the year ended on that date in accordance with Australian Accounting Standards and other mandatory professional reporting requirements.
COUNCIL MEMBERS	2. at the date of this statement, there are reasonable grounds to believe that the Society will be able to pay its debts as and when they fall due.
M lic	This statement is made in accordance with a resolution of the council and is signed for and behalf of the Council by:
Dr D.F. Branagan Dr A. Shannon Miss P.M. Callaehan Prof. W.F. Smith	[Original signed by D.J. O'Connor (Vice-President)]
	t resucrut [Original signed by P.R. Evans] Hon. Treasurer
Mrs Krysko v. Tryst Prof. R. Vernon Dr M. Lake Prof. P. Williams Dr D.J. O'Connor Prof. M.A. Wilson	Dated this 29th Day of March 2000
	The Royal Society of New South Wales
PRINCIPAL ACTIVITIES	Independent Audit Report to Members
The principal activities of the Society during the year were: organisation of meetings; publication of the Journal & Proceedings and the Bulletin; organisation of a Summer School for Secondary Students.	SCOPE
SIGNIFICANT CHANGES	I have audited the financial statements, being the Statement of Income and Expenditure, Balance Sheet and Notes to and forming part of the financial statements of The Royal Society of New South Wales for the year ended 31 December 1999. The Council is responsible for the financial
No significant change in the nature of these activities occurred during the year.	statements. I have conducted an independent audit of these financial statements in order to express an opinion on them to members.
OPERATING RESULT	My audit has been conducted in accordance with Australian Auditing Standards to provide reasonable assurance as to whether the financial statement are free of material misstatement. My
The surplus for the year amounted to \$2768.	procedures included examination on a test basis of evidence supporting the amounts and other disclosures in the financial statements and the valuation of accounting policies and significant es- timeter. These encodered here here the for the statements are the statements are statements and the statements are the statements and the valuation of accounting policies and significant es-
Signed in accordance with a resolution of the members of the Committee.	unitates. These procedures have been under laken to joint an opinion as to whether in an intertial respects, the financial statements are presented fairly in accordance with Australian Accounting
[Original signed by D.J. O'Connor (Vice-President)]	standards and other protessional reporting requirements so as to present a view which is consistent with my understanding of the Society's position and the results of its operations.
r resucent [Original signed by P.R. Evans] Hon. Treasurer	The audit opinion expressed in this report has been formed on the above basis.
Dated this 29th day of March 2000	AUDIT OPINION
	In my opinion, the financial statements present fairly in accordance with Australian Accounting Standards and other mandatory reporting requirements the financial position of The Royal Society of New South Wales as at 31 December 1999 and the results of its operation for the year then ended.
	[Original Signed by Mr B.E. Holden 29 March 2000]

B.E. Holden FCA Chartered Accountant Chatswood

The Royal Society of New South Wales

The Royal Society of New South Wales

	6
les	66
Sa	
4	be
ut	E S
So	ec.
3	Ď
ž	31
of	at
I he Koyal Society of New South Wales	e & Expense at 31 December 1999
cie	sua
200	xpe
Te	ш
oya	ઝ
Ŷ	ne
he	Income
-	ľ

	1999 \$	1998 \$	
INCOME Membership Subscriptions Applications for Membership Journal Subscriptions Reprints and Other Publications Investment Income Summer School Annual Dinner Other	 a 15,712 152 5,581 5,581 5,581 6,681 1,445 (268) 35 	 14,240 164 5,139 545 5,904 2,796 177 	
TOTAL INCOME	29,863	28,965	
EXPENSES Accounting and Auditing Fees	575	4,765	
Bank Charges and Government Duties Bulletin	118 1.765	150 2.121	
Depreciation	474	436	
Insurance Journal & Deconding Dublication and Distribution	842	787	
Journal & Floceedings Fuoncation and Distribution Miscellaneous	10,901	10,228	
Monthly Meetings Office	727 837	389 842	
Provision for Doubtful Debts	1,743	1,955	
Rent	2,000	2,000	
satartes Superannuation	6,184 508	7,319 201	
Telephone	407	439	
TOTAL EXPENSES	27,095	31,645	
SURPLUS (LOSS) FOR THE YEAR	2,768	(2,680)	
Balance at 1 January	112,704	115,384	
Balance at 31 December	115,472	112,704	

The Royal Society of New South Wales Balance Sheet at 31 December 1999

1998 \$	13.758 1,871 183	15,812	$\frac{132,279}{15,565}$	163,656	6.033 2.624 <u>8,656</u>	23	23	8.679	154,977	7.311	13.173	22,788	0	112,704	154,977
1999 \$	11,409 420 5.641	17,470	$\frac{132,000}{17,481}$	166,951	4,098 2,701 6,799	2	2	6,806	160,145	7.311	13,909	22,588	865	115,472	160,145
Notes	0 6 4		5 4		-1 6	2				œ	6	10	15		
ASSETS CURRENT ASSETS	Cash Receivables Investments	TOTAL CURRENT ASSETS NON-CURRENT ASSETS	Investments Property, Plant, & Equipment TOTAL NON-CURRENT ASSETS	TOTAL ASSETS	LIABILITIES CURRENT LIABILITIES Creditors and Accruals Other TOTAL CURRENT LIABILITIES	NON-CURRENT LIABILITIES Creditors and Accruals	TOTAL NON-CURRENT LIABILITIES	TOTAL LIABILITIES	NET ASSETS	MEMBERS' FUNDS Library Reserve	Library Fund	Trust Funds	Studentship Fund	Accumulated Funds	TOTAL MEMBER'S FUNDS

FINANCIAL STATEMENT

107

The accompanying notes form part of these financial statements.

Statement of Accounting Policies These financial statements are a special purpose financial report prepared for use by the council and members of the Society. The council has determined that the Society is not a reporting entity. _

The statement has been prepared in accordance with customary accounting practices on an accruals basis and on historic costs, taking no account of changing money values, or, except where specifically stated, current valuations of non-current assets. Where required, comparative figures have been adjusted to conform with changes in presentation for the current financial year.

13,0 CASH Cash on Hand Cash on thank Petotors for contributions towards printing Journal & Proceedings Journal & Proceedings Membership Subscriptions in Arrears Journal & Proceedings Membership Subscriptions in Arrears Journal & Proceedings Membership Subscriptions in Arrears Journel Deposits at Call Non-Current Deposits at Call Non-Current Deposits at Call Non-Current St George 551324554 S	9 1998 %	6 13,69 13,75	$\begin{array}{cccc} 0 & 1.871 \\ 4 & 2.653 \\ \hline 0 & 1.871 \\ \hline \end{array}$	1 183	0 77,571 0 54,708 0 54,708 0 132,279 0 10,000 9 8,045	$\begin{array}{cccccccccccccccccccccccccccccccccccc$
	199	$\frac{2}{11,38}$	$\begin{array}{c} 42\\ 3,83\\ (3,834 \\ \underline{42} \end{array}$	5,64		3,87 13,60 1 17,48
2 C C 4 D		G	R		No HI	Library - at 1936 valuation Pictures - at cost less depreciation

1998 \$ \$	0,033	16 30	2,578 2,624 23	7,311 0 7,311	$\frac{12,325}{868}$	(20) 13,173	3,166 7,552 3,557 8,513 22,788	5,000	$\begin{array}{c} 146 \\ (7) \\ 139 \\ \hline (1,973) \\ \hline (1,834) \\ \hline 3,166 \end{array}$
1999 \$	4,030	16 133	2,552 2,701 7	7,311 0 7,311	$\frac{13,173}{774}$	(38) 13,909	$\begin{array}{c} 3.291 \\ 7.350 \\ 3.101 \\ 8.846 \\ \hline 22,588 \end{array}$	5,000	$\begin{array}{c} 134 \\ (10) \\ 124 \\ (1,833) \\ (1,709) \\ 3,291 \end{array}$
CREDITORS & ACCRUALS	ounury Creanors & Accruais OTHER LIABILITIES Current	Life Members subscriptions prepaid Membership subscriptions paid in advance Journal & Proceedings subscriptions paid	in advance Non-current Life Members subscriptions - prepaid	LIBRARY RESERVE Balance at 1 January Movement for year Balance at 31 December	LIBRARY FUND ACCOUNT Balance at I January Donations and interest	Library purchases and expenses Balance at 31 December	TRUST FUNDS Included in Trust Funds are:Clarke Memorial FundClarke Memorial FundWalter Burfitt PrizeLiversidge Bequest FundOllè Bequest FundOllè Bequest FundsTotal Trust Funds	CLARKE MEMORIAL FUND Capital Revenue	Income Expenditure Surplus (Deficit) Balance at 1 January Balance at 31 December Total fund capital and revenue
9	2			00	6		10	11	

FINANCIAL STATEMENT

1998 \$	3,000	350	350 4,200	4,550	3.000		166 (43)	123	434	3,557		4,000	412	(500)	(88)	4,001	8,513		0	0	0 0	0
1999 \$	3,000	308 (510)	(202) 4,552	$\frac{4,350}{7,350}$	3.000		(598)	(455)	557 101	3,101		4,000	333	0	333	4,313	8,846		1.865	(1,000)	865 0	865
1. All and the second se	12 WALTER BURFITT PRIZE FUND Capital Revenue	Income Expenditure	Surplus (Deficit) Balance at 1 January	Balance at 31 December Total Fund Capital and Revenue	13 LIVERSIDGE BEQUEST FUND Capital	Revenue	Income Expenditure	Surplus (Deficit)	Balance at 1 January Balance at 31 December	Total fund capital and revenue	14 OLLÉ BEQUEST FUND	Capital Revenue	Income	Expenditure	Surplus (Deficit)	Balance at 1 January Balance at 31 December	Total fund capital and revenue	15 STUDENTSHIP FUND	hevenue Income	Expenditure	Surplus (Deficit) Balance at 1 Jamiarv	Balance at 31 December

Journal & Proceedings of the Royal Society of New South Wales, Vol. 133, p. 110-116, 2000 ISSN 0035-9173/00/0200110-7 \$4.00/1

Membership List

The year of election is given in brackets; an asterix indicates pre-paid Life Membership. Assoc. = Associate Member. The number of papers published in the *Journal* is indicated by P. Degrees and diplomas are listed in order of seniority, with awarding institution, where known.

HONORARY MEMBERS

- BENNETT, J.M. Emer. Professor AO, BE(Civ), BE(Med & Elect), BSc Qld, PhD(Camb), FACS, FBCS, FIEAust, FIMA, FRSS, MACH, MIFF, MORSA, MASOR, ACS(Hon.Life), FIS Balgowlah NSW (1978; Hon.Memb. 1995)
- CAREY, S.W. Emer. Professor AO, FAA, DSc(Syd), HonDSc(PNG, FNAI, FGS Sandy Bay TAS (1938; Hon.Memb. 1976; P.2)
- CORNFORTH, J.W. Emer. Prof. Sir AC, Kt, CBE, Nobel Laureate, FRS, DPhil(Oxf), MSc(Syd) Sussex England (1977)
- CRAIG, D.P. Emer. Professor AO, FAA, FRACI, FRS, DSc, PhD(Lond), HonDSc, MSc(Syd),HonDrChem(Bologna), FRSChem. Canberra ACT (1941; Hon.Memb. 1985; P.7)
- FIRTH, R.W. Emer. Professor Sir Kt, MA, PhD (Lond), DSc FRS England (Hon.Memb. 1952)
- McCRACKEN, K.G. Dr AO, FAA, FTS, DSc, PhD, BSc, FAusIMM Mittagong NSW (1973; Pres. 1979; Hon.Memb. 1995)

- NAPPER, D.H. Professor MSc(Syd), PhD(Camb), FAA, FRACI University of Sydney NSW (1973)
- NOSSAL. Sir Gustav AC, Kt, CBE, FAA, FTS, FRS, HonDSc, MB, B, BScMed(Syd),HonDSc(ANU), PhD(Melb), FRACP, FRCP, FRSE Parkville VIC (Non.Memb. 1986)
- ROBERTSON, R.N. Emer. Professor Sir AC, Kt, CMG, FAA, FRS, DSc(Syd), PhD(Camb). The Aust. National Univ. Canberra ACT (Hon.Memb. 1985)
- STANTON, R.L. Professor FAA, PhD, MSc(Syd), HonFIMM, HonFGSAm, MAusIMM Canberra ACT (1949; Hon.Memb. 1988; P.2)
- WILD, J.P. Dr AC, CBE, FAA, FTS, FRS, ScD, MA(Camb), HonDSc(ANU) Ann Arbor Michigan USA (Hon.Memb. 1990)
- YERBURY, D. Emer. Professor AM, LLB(Lond), PhD(Melb), DipTechSci(Manc). Macquarie University NSW (Hon.Memb. 1996)

MEMBERS

- ADRIAN, J. BSc(Syd). Blackheath NSW (1970)
- AMBLER, E.P. Dr BSc(Hons) PhD. Mittagong NSW (1996)
- AMBLER, W.L. BSc, LLB. Mittagong NSW (1996)
- ANDERSON, G.W. BSc, BE. Lane Cove NSW (1948)
- ARDITTO, P.A. BSc, MSc, Dip.Ed. Ivanhoe Vic (1981)
- ARROLD, N.P. Dr BSc(Agr) PhD(Syd). Mittagong NSW (1998)

- AULD, J.E. Wingello NSW (1999)
- AULD, W.T.M. Wingello NSW (1999)
- BADHAM, C.D. Dr MB, BS, DR(Syd), FRACR, BSc(NSW). Paddington NSW (1962)
- BAGGS, S.A. Dr BArch, DipArch, MArch(NSW), Grad.Dip. Land Des, PhD. Newport NSW (1989)
- BAGGS, D.W. B.Arch (Hons) NSWIT. Castle Hill NSW (1992)
- BAKER, A.T. A/Prof. BSc(NSW), PhD(NSW), FRACI, C.Chim. Oatley NSW (1997; Pres.

1999)

- BAKER, N.J. Oatley NSW (1999)
- BANFIELD, J.E. Dr MSc, PhD Melb. Armidale NSW (1963)
- BASDEN, A.M. BSc (Hons). Winston Hills NSW (1999)
- BASDEN, H. BSc, Syd, DipEd Syd, MAppSci UTNSW, Collaroy Beach NSW (1970)
- BASDEN, K.S. Dr BSc NSW, PhD NSW, MRACI MAusIMM, CChem, MIEAust, ASTC, CPEng, FInstE, FAIE. Lawson NSW (1951)
- BEAN, J.M. Dr PhD Trangie NSW (1975)
- BEAVIS, F.C. Emer. Prof. MA Camb, BSc Melb, LLB NSW, FGS, PhD Melb. Cowra NSW (1973; Pres. 1978)
- BENNETT, M.R. Prof. FAA. Sydney NSW (1993)
- BHATHAL, R. Dr CertEd, BSc, PhD, FS M S. Georges Hall NSW (1982; Pres. 1984)
- BILLS, R.M. MB,BS Syd, Queanbeyan NSW (1982)
- BINNIE, A.E. MSc(Hons), BSc, DipEd; East Ryde NSW (1998)
- BINNS, R.A. Dr BSc Syd, PhD Camb, North Ryde NSW (1964)
- BLACK, D.St C. Prof. MSc Syd, PhD Camb. AMusA, FRACI. Sydney NSW (1983)
- BLACK, L. Broken Hill NSW (Assoc. 1975)
- BLACK, P.L. OAM, BSc(NSW) Broken Hill NSW (1975)
- BLANKS, F.R. AM, BSc, Greenwich NSW (1948*)
- BLAXLAND, D.G. Dr MB, BS Syd, FRCPA. Wagga Wagga NSW (1977)
- BRAKEL, A.T. Dr BSc, PhD Newc. Canberra ACT (1968)
- BRANAGAN, D.F. Dr MSc, PhD Syd, FGS. HonMGSAus Northbridge NSW (1967; Pres. 1995)
- BRIERLEY, A.J. BSc., Dip Tech., M.B.A. Lidcombe NSW (1999)
- BROWN, D.J Dr DSc, DPhil O'Connor ACT (1942*)
- BROWN, H.E. MSc Epping NSW (1975)

- BROWN, L.M. Dr PhD, BSc(Hons). Thirlmere NSW (1999)
- BURGESS, J.R. Dr B.Med.Sci, M.B., B.S., M.D., FRACP. Hobart TAS (1999)
- BURNS, OBE B.B. OBE, MDS Syd, FICD. Collaroy NSW (1961)
- BURNSTEIN, K. M. Des Bowral NSW (Assoc. 1997)
- BURNSTEIN, R. M.Sc M.B.A. Bowral NSW (Assoc. 1997)
- CALLAGHAN, P.M. Bsc Syd, MSc Melb, ALAA North Sydney NSW (1984)
- CALLENDER, J.H. BSc NSW, MSc(Hons), Woll'g, Wahroonga NSW (1969)
- CAMPBELL, I.G.S. BSc, Wahroonga NSW (1955)
- CAMPBELL, K.S.W. Emer. Prof. MSc, PhD Qld, FAA. Campbell ACT (1975)
- CAMPBELL, M.T. Dr Picton NSW (1994)
- CAVILL, G.W.K. Emer. Prof. Seaforth NSW (1944)
- CHAFFER, E.K. Chatswood NSW (1954^{*}; Pres. 1975; P.1)
- CHALMERS, R.O. ASTC. Cleveland QLD (1933*)
- CHATFIELD, S.P. Lane Cove NSW (1988)
- CHAUDHRY, T.M. Minto nSW (1996)
- CHOPIN, L.K Dr BVSc(HONS), AMusA., PhD Oakey QLD (1997)
- CLANCY, B.E. Dr MSc, PhD NSW, DipEd Syd, Lugarno NSW (1957)
- CLEMENTS, M.A. Dr Chisholm ACT (1997)
- COENRAADS, R.R. Dr BA (Hons) Macq, MSc Brit.Columbia, PhD Macq, Frenchs Forest NSW (1991)
- COLE, E.R. Dr MSc Syd, PhD NSW, FRACI. Eastwood NSW (1940)
- COLE, J.M. BSc(Hons) Syd, Eastwood NSW (1940)
- COLE, T.W. Professor FTS, BE WA, PhD Camb, FIEAust, University of Sydney NSW (1978)
- COLLETT, G.W. BSc, DipEd Syd, ARACI. Cherrybrook NSW (1940)
- COOK, J.L. Dr BSc, MSc, PhD NSW, FAIP, MAPS. Caringbah NSW (1990)

- COPLAND, B.J. Moss Vale NSW (1994)
- CORBYN, J.A. Dr PhD Lae PNG (1999)
- COX, C.D. BSc, DipEd Qld, Forestville NSW (1964)
- CRADDOCK, D.A. BSc (Eng) Epping NSW (1999)
- CRASS, J.K. Dr MAppSc, PhD(UTS), West Pymble NSW (1998)
- CREELMAN, R.A. Dr BA, MSc(Hons), PhD Macq, Epping NSW (1973)
- CROOK, K.A.W. Dr MSc Syd, PhD NE, BA ANU. Hawaii USA (1954)
- DAGGETT, C. Moss Vale NSW (Assoc. 1998)
- DAGGETT, D.G. Moss Vale NSW (1998)
- DAVIES, AO L.W. Prof. AO, BSc(Syd), DPhil(Oxon),FIEEE,FTSE, FAA. Picton NSW (1997)
- DAVIS, B.J. B.A.(Syd), Diplome de Medaille d'or Brussels. Neutral Bay NSW (1998)
- DAY, A.A. Dr BSc Syd, PhD Camb, FGS, FAusIMM. Lindfield NSW (1952; Pres. 1996)
- DOWNES, S.J. BSc (Hons) Univ. Melb University of Sydney NSW (1999)
- DRAKE, L.A. Dr BA (Hons), BSc Melb, MA, PhD CALIF, LA PAZ, Bolivia (1962)
- EMMETT, A.J.J. Dr MB. BS. FRCS. FRACS.. Bowral NSW (1999)
- ENGEL, B.A. Dr MSc NE, PhD, Uni. of Newcastle NSW (1961)
- EVANS, P.R. Dr BA Oxf, PhD Brist, MAIG. Turramurra NSW (1968)
- FACER, R.A. Dr BSc(Hons), PhD Syd, FausIMM, MGSAus, MAGU. North Turramurra NSW (1965)
- FELTON, E.A. Dr BSc ANU, FGM. Eden NSW (1977)
- FENTON, R.R. Dr BSc (Hons) Macq, PhD Macq Padstow Heights NSW (1985)
- FERGUSSON, C.L. Dr BA (Hons) Macq, PhD NE. Wollongong NSW (1980)
- FEWELL, M.P. Dr BSc (Hons), PhD ANU Armidale NSW (1988)
- FINLAY, C.J. BSc Syd, North Ryde NSW (1975)

- FOLDVARY, G.Z. BSc, MSc NSW Sydney NSW (1965)
- FORD, G.W.K. MBE, MA Cantab, Jannali NSW (1974)
- FROST, J.P. BA, DipEd, Quakers Hill NSW (1977)
- GEORGE, C.R.P. St Ives NSW (1995)
- GIBBONS, G.S. Dr MSc Syd, PhD NSW FAIG. Stanmore NSW (1966)
- GILLESPIE, T.R. BSc Syd, Artarmon NSW (1986)
- GLEN, R.A. Dr BSc(Hons) Syd, PhD Adel, St.Leonards NSW (1983)
- GOLDRICK, R.B. Dr M.D. BS (Syd) F.R.A.C.P. Burradoo NSW (Assoc. 1998)
- GOLDRICK, V.M. M.B., BS(Syd), DCH (Land.) Burradoo NSW (1998)
- GOULD, R.E. Dr BSc, PhD Qld, Clayfield QLD (1973)
- GOW, N.N. BSc (Hons) Ontario Canada (1966)
- GRAHAM, I.T. Dr BAppSci(Hons) AppGeol NSW. Kingsford NSW (1987)
- GRANT, A. Dr MBBS(Syd) BHA(NSW), DDR(Syd), FRACR McMahons Point NSW (1999)
- GROVER, C. Belrose NSW (Assoc. 1991)
- GROVER, OBE J.C. BE(Hons), MSc(Syd). Belrose NSW (1990)
- GUY, B.B. Dr BSc, PhD(Syd). Bayview NSW (1968; P.2)
- HADLEY, M. North Sydney NSW (1997)
- HANCOCK, H.S. MSc Syd. Wahroonga NSW (1955; Pres. 1989)
- HARDIE, J.R. BSc, FGS, MACE. Edgecliff NSW (1979)
- HARDWICK, R.L. MEd, BSc, GradDip Hydrogeology Qld. via Leyburn QLD (1968)
- HARDY, C.J. Dr BSc (Hons), PhD, DSc, CChem, FRIC, MAusIMM. Hurstville NSW (1976)
- HARRISON, P.L. Dr Lismore NSW (1994)
- HERON, H.M. MA, DipEd. Burradoo NSW (1998)
- HERZ, A.J. Dr Bowral NSW (1996)
- HIBBERD, F.H. Dr Armidale NSW (1993)

- HOGG, G.R. Dr Molong NSW (1994)
- HOLMIK, I. Moss Vale NSW (1999)
- HOSKING, A.D. BE, DIC, FGS, MIEAust. Bermagui NSW (1988)
- HOSKINS, D.G. Mittagong NSW (1997)
- HOUGHTON, R.C.C. Turramurra NSW (1996)
- HUMPHRIES, J.W. BSc NZ, CPhys, MInstP (Lond) AIP Killara NSW (1959)
- HUNT, D.C. Assoc. Professor BSc (Hons) Syd, MSc, PhD(Warwick). Sydney NSW (1986)
- IRWIN, D.M. Marsfield NSW (1994)
- JENKINS, T.B.H. Dr BSc, PhD Wales, FGS. Lindfield NSW (1956)
- JOASS, G.G. MAppScMinGeomech(NSW), BAppScHons, DipTech(NSWIT). Collie WA (1975)
- JONES, The Honorable B.O. AO MHR, FTS, FAHA. HonsDSc(Macq), MA, LLB(Melb). Melbourne VIC (1984; P.1)
- KELVIN, N.V.P. Dr BE(Hons) NSW, MS, MPhil, PhD(Yale). Lavender Bay NSW (1990)
- KERSAITIS, C.J. BSc(Macq). Pendle Hill NSW (1994)
- KHOO, C.S. Dr BSc, MCHEM, PhD(NSW). Campbelltown NSW (1994)
- KIDD, S.E. Dr BA, DipEd. Turramurra NSW (1984)
- KLINE, P.W BDSc, MDSc, FRACDS Bowral NSW (2000)
- KLINE, R.J McMahon's Point NSW (Assoc. 2000)
- KLINEBERG, I.J. Prof. BSc PhD(Lond) MDS, FDSRCS (Eng), FRACDS, FICD Westmead NSW (1999)
- KNUCKEY, G.J. BA(Hons) Dept. of Archeology & Paleoanth., Univ. of New England. Armidale NSW (1995)
- KOCH, L.E. Dr DPhil, habil, Dr(Cologne). Lindfield NSW (1948; P.5)
- KRYSKO, von TRYST M. BSc, GradDip (MinTech) NSW, MAusIMM. Epping NSW (1959)
- KRZYSZTON, A.J.M. Dr MB, BS, BSc(Med) Springwood NSW (1985)
- LAKE, M. Dr BSc PhD(Syd). Thornleigh NSW (1994)

- LAMPERT, R.J. Dr PhD, FAHA, FSA. Bowral NSW (1995)
- LANDER, J. Dr MB, BS, BSc (Med), PhD, FFA, RACS Bondi NSW (1977)
- LASSAK, E.V. Dr MSc, PhD, ASTC, FRACI. Westleigh NSW (1964; P.8)
- LAU, H.P.K. MB, BS, FRCPA. Townsville QLD (1979)
- LAWRENCE, L.J. Dr DipCom Syd, PhD NSW, DIC, DSc Syd, FAusIMM. Epping NSW (1951)
- LEAVER, G.E. BSc Wales, DipEd, FGS (Lond). Wahroonga NSW (1961)
- LEE, G.F. Penshurst NSW (1994; P.1)
- LEMANN, F.M. Bowral NSW (Assoc. 1994)
- LEMANN, J.A. DipEd. SKTC, Hort.Cert. Bowral NSW (1994)
- LINDLEY, I.D. Dr BSc(Hons) NSW, PhD NSW. Yass NSW (1980)
- LINDOY, L.F. Dr PhD DSc(NSW) FRACI Sydney NSW (1999; P.1)
- LOMB, N.R. Dr BSc, PhD. Haymarket NSW (1980; P.5)
- LOUGHNAN, F.C. Dr BSc Syd, PhD, DSc NSW, MausIMM. Narraweena NSW (1979; P.7)
- LOW, C.Y.D. Dr GRAD. CERT. MATH Sc(UTS), BDS(Syd), MSc Dent(Syd). Hong Kong (1999)
- LOWENTHAL, G.C. Dr Chevalier de l'O. Nat. Mérite, France, BA, BSc, DipPubAdmin(Melb), MSc NSW, PhD NSW, FAIP, MInstP. Cremorne NSW (1989)
- LOXTON, E.H. Dr MB, BS, DObsRCOG. Burradoo NSW (1995)
- LOXTON, J.H. Emer. Prof. PhD(Camb), MSc(Melb). Deputy Vice-Chancelor (Academic), Macquarie University NSW (1974; Pres. 1985; P.1)
- LOXTON, S. Dr MB, ChB, DPH, MFCM. Burradoo NSW (Assoc. 1995)
- LYONS, M.T. DipTech(Sc) NSWIT, MChem NSW. Miranda NSW (1974; P.1)
- MacLENNAN, A.S. Bowral NSW (1998)

- MAHER, B.J. BminEng MELB. Bowral NSW (1999)
- MAHER, P.M. Bowral NSW (1999)
- MARTIN, P.M. Prof. BSc Agr(Hons) MScAgr, PhD, DipEd(Syd), FLS(Lond), FAIAS. Pymble NSW (1968; P.1)
- MARTIN, P.R. Prof. BSc(Hons), Bristol, Dip.Clinical Psychology, Dphil.Oxford. Armidale NSW (1997)
- MAWSON, R. A/Prof. BA, PhD Macq, Macquarie University NSW (1974)
- McAULEY, Capt. R.A.E. W.J.W., MSc(NE), FAusIEnergy. via Womboota NSW (1975)
- McCLEAN, L.H.G. Allambie Heights NSW (1993)
- McGHEE, M.E. MinCom(SES) NatMedal. Wentworth Falls NSW (1975)
- McKERN, H.H.G. MSc, ASTC, FRACI. Roseville NSW (1943^{*}; Pres. 1963, P.12)
- McNAUGHTON, J.E. AM. FISAust. Newcastle NSW (1982)
- McNAUGHTON, P.M. AMusA. Merewether, NSW (Assoc. 1989)
- MELLOR, R.W. Dr PhD, AM(Harv), BA(Syd). Dept. Math Sciences, Univ. West. Syd. Macarthur NSW (1994)
- MITCHELL, G.A. Jindera NSW (1995)
- MOORE, F.H. BSc, MSc(N.Z.), D.Phil(Oxford). Mittagong NSW (1998)
- MOORE, S.M. BSc. Mittagong NSW (1998)
- MORSE-EVANS Capt. D.W. Moss Vale NSW (1994)
- MURPHY, A.B. Dr BSc(Hons), PhD. Lindfield NSW (1995)
- NASHAR, B. Emer. Prof. OBE, BSc(Syd), PhD(Tas), DipEd(Syd), HonDSc(Newc), MAusIbM. Adamstown Heights NSW (1946; P.3)
- NEEF, G. Dr BSc, PhD(Well. N.Z.). Sydney NSW (1989)
- NEELY, D.F. Dr PhD, BAHons, DipEd(Macq), ASTC, MAIP. Bradbury NSW (1994)
- NEUHAUS, J.W.G. PhD, MSc(Melb), MEc(Syd). Baulkham Hills NSW (1943^{*}; Pres. 1969; P.1)
- O'CONNOR, D.J. Dr Castle Cove NSW (1993, Pres. 1999; P.1)

- O'KEEFFE, E.D. BSc, DipEd Syd, MSc Macq. Eastwood, NSW (1984)
- ORGAN, M.K. BSc.(Hons) Wollongong, DipArchAdmin(NSW). Woonona NSW (1999)
- OSBORNE, R.A.L. Dr MSc, DipEd PhD Syd. Harbord NSW (1984; Pres. 1993; P.4)
- O'SHEA T. Dr MSc NZ, BVSc Syd, PhD Syd. Armidale NSW (1973)
- OXENFORD, R.A. BSc Syd, MPhil Camb. Mc-Crae VIC (1950)
- PARSONS, P.A. Emer. Prof. ScD, PhD (Camb), MSc(Melb), BAgSc(Adel), FLS, FIAM AAS Unley SA (1997)
- PARTRIDGE, A.D. BSc Syd, MSc NSW. MacLeod VIC (1977)
- PERKINS, D.A. DipPharm(Syd). Bundanoon NSW (1995)
- PERRY, H.R. BSc(Syd). Bowral NSW (1948)
- PICKETT, J.W. Dr MSc NE, DrPhilNat Frankfurt/M. McMahon's Point NSW (1965; Pres. 1974; P.3)
- POGSON, R.E. DipTechSc (NSWIT), BAppSc (Hons) NSWIT, MAusIMM. Panania, NSW (1979)
- PORRITT, P.M. Nth Wahroonga NSW (1987)
- POTTER, E.C. Dr PhD, DIC(Lond), FRSC, FRACI. Kariong NSW (1988; Pres. 1991, 1997)
- POTTER, M.P. Kariong, NSW (Assoc. 1997)
- POWER, P.A. Dr LLM(UTS), MSc(NSW), BSc(Syd), CChem, CBiol, ARACI, MRSC, MAIBiol, MIBiol, AIPAA, AIArb.A. Bondi Junction NSW (1980)
- RAMM, E.J. MSc, Dip Chem & Met PTC. CEng, ARACI, MAustIMM, MIM, FICeram, FIMMA. Lilli Pilli NSW (1959)
- REDFERN, Esq. N.R. ACertCM, GCMLond, BSc(Syd), BMin, MChMus, MHlthSc(OHS) ECowan[c] MGCM (UK), ASIA, H (Eng), MIAG, MRIPHH, ATRACI. Five Dock NSW (1999)
- RICE, T.D. BSc, MSc(Syd), GradDipEd(NE). Katoomba NSW (1964)
- RICHMOND, A.G. Bowral NSW (Assoc. 1998)

- RICHMOND, J.R.W. BSc(Dunelm), C.Eng., F.I.Mech.E. Bowral NSW (1998)
- RICKWOOD, P.C. Dr BSc(Hons) Lond, PhD Cape Town, ARIC FGS, CChem, MRCS Sydney NSW (1974)
- RILEY, B.E. BAHons(Syd), MA, DipEd(Macq). Killara NSW (Assoc. 1973)
- RILEY, K.W. BSc. Eastwood NSW (1994; P.1)
- RILEY, S.J. Dr Assoc. Prof. BSc (Hons), PhD Syd, MEngSc NSW. Killara NSW (1969; P.1)
- ROBERTS, H.G. BSc, Manuka ACT (1957)
- ROBERTS, J. Professor BSc NE, PhD WA. Blakehurst NSW (1961; P.5)
- ROBERTS, M.L. Bowral NSW (1998)
- ROBERTSON, D.J. Cmdr CBE. Bowral NSW (1994)
- ROBERTSON-CUNINGHAME R.C. Dr AO, BScAg Syd, DPhil Oxon, HonID(NE). Armidale NSW (1982)
- RODGER, P.M. Dr PhD BSc (Hons) Syd. Department of Chemistry, Univ. Reading, Whiteknights, Reading, U.K. (1986)
- ROGERS, L.J. Prof. BSc (Hons) Adelaide, D.Phil Sussex D.Sc Sussex. Armidale NSW (1997)
- ROGERSON, R.J. Dr BSc(Hons), PhD(Syd). Perth WA (1979)
- ROHDE, K.R. Prof. Armidale NSW (1996)
- ROWLING, J. BE(ElecEng) NSW. Thornleigh NSW (1994)
- ROYLE, H.G. Dr MB, BS Syd. Armidale NSW (1961)
- RUSSELL, N.J. North Ryde NSW (1999)
- SCOTT, J.P. M.E. LIENA TAS (1977)
- SHANNON, AM A.G. Emer. Prof. BSc DipEd MA PhD MLitt EdD CMath FCP FIMA FACE FAustMS. Manly NSW (1998)
- SHARP, K.R. BSc, Cooma NSW (1948)
- SHERWIN, L. Dr BSc(Hons) Syd, PhD(Macq). Orange NSW (1967)
- SHEUMACK, D.D. Dr PhD, BAHons(Macq). South Maroota NSW (1985)
- SIMS, K.P. BSc, Frenchs Forest NSW (1950; P.20)
- SMITH, B. Robertson NSW (Assoc. 1999)

- SMITH, E.J. Robertson NSW (1999)
- SMITH, V.D. BSc(Hons), MSc, Nawc, Hort.Cert(Newc). Newcastle NSW (1978)
- SMITH, W.E. Prof. MSc Syd, PhD NSW, BSc, MSc Oxon, MInstP, MAIP. Turramurra NSW (1963; Pres. 1970; P.3)
- STAER, R.R. FRAS. Lawson NSW (1971)
- STAUBNER, C.M. Exeter NSW (1995)
- STONEY, J.B. HOLT ACT (1991)
- STUBBS-RACE M.L. Bmaths W'gong Toorak VIC (1985)
- SUTHERLAND, D.L. BSc, BAppSciHons. Gymea Bay NSW (1994)
- SUTHERLAND, F.L. Dr BSc (Hons), MSc Tas, PhD JCook, Sydney NSW (1977; Pres. 1987, 1992; P.4)
- SWAINE, D.J. Professor MSc Melb, PhD Aberd, FRACI Turramurra NSW (1973; Pres. 1976; P.4)
- SWAINE, W.C.H. Turramurra NSW (Assoc. 1973)
- SWINBOURNE, E.S. Assoc. Prof. AM, BSc, PhD NSW, ASTC, FRACI. Cremorne NSW (1948)
- SYMONDS, E. Mittagong NSW (Assoc. 1999)
- SYMONDS, N.E. Mittagong NSW (1999)
- TALENT, J.A. Professor BA, MSc, PhD Melb, Macquarie University NSW (1973)
- TAYLOR, M.G. Emer. Prof. AM, MD(Adel), PhD(Lond), DSc(Lond), MIM (Syd), (Hon)D.Univ (Syd), FRACP Burradoo NSW (1999)
- TAYLOR, M.J. Dr BSc, PhD(Lond) Burradoo NSW (Assoc. 1999)
- TAYLOR, N.W. Dr MSc Syd, PhD NE. Armidale NSW (1961; P.1)
- THIRKELL, G. Mittagong NSW (1994)
- THOMAS, M.C. Dr MB, BS. Pyrmont NSW (1978)
- THOMSON V.E. BSc(Hons), DipEd, MTCP, GradDipAdmin. North Ryde NSW (1960)
- THOMSON, D.J. MEd(NSW), BSc(Syd), DipEd(Syd). Northbridge NSW (1956)
- THOMSON, M. Burradoo NSW (1995)
- THOMSON, W.F. Burradoo NSW (Assoc. 1995)

- TINK, A.A. MP, BA, LLB ANU, FASCPA. Epping NSW (1989)
- VAGG, R.S. Emer. Prof. BSc, MSc NSW, PhD Macq CChem, FRACI. Marsfield NSW (1973; Pres. 1983; P.2)
- VAGG, W.J. Prof. BSc, PhD, MComm NSW, FRACI, FAIM. Elizabeth Bay NSW (1973)
- VEEVERS, J.J. Emer. Prof. MSc Syd, PhD Lond, DIC Macquarie University NSW (1953; P.1)
- VERNON, R.H. Em. Prof. MSc NE, PhD Syd. Macquarie University NSW (1958; P.2)
- VICKERY, R.S. Dr Ph.D Bronte NSW (1999)
- WALSH, S.A. BA. Wollstonecraft NSW (1986)
- WARD, C.R. Assoc. Prof. PhD, BSc(Hons) NSW, FAIG, FAusIMM. Sydney NSW (1968; P.4)

WARD, J. BSc. Mount Stewart TAS (1948)

WARDEN, D.E. Baulkham Hills NSW (1982)

- WARREN, B.A. Prof. MB, BS Syd, MA, DSc, DPhil Oxon, FRCPA, FRCPath. Coogee NSW (1974; Pres. 1981; P.1)
- WASS, R.E. Dr PhD Syd, BSc (Hons) Qld. Wodonga VIC (1965; P.1)
- WEBBY, B.D. Prof. PhD, DSc Brist, MSc Well NZ, FGS. Hunters Hill NSW (1966; P.1)
- WELCH, J.A. MSE, DipASTCMechEng, Grad-DipEd Tech(UTS), CPEng, MIE Aust. Turramurra NSW (1980)
- WESTHEIMER, G. Prof. HonDSc, BSc(Syd), PhD(Syd), FSTC, FRSFIO. California USA (1949)

- WHICKER, C.L. BSc(Hons) UWS Macarthur. Campbelltown NSW (1998)
- WHITTAKER, V.K.L. Dr MB, BS Qld, PhD ANU. Mosman NSW (1980)
- WHITTON, P.J. Bargo NSW (1995)
- WILLIAMS, P.A. Prof. BA (Hons), PhD Macq. Kingswood NSW (1981; Pres. 2000; P.2)
- WILMOT, C.F. Bowral NSW (1995)
- WILMOT, F.J. Mittagong NSW (1998)
- WILMOT, L.M. Mittagong NSW (Assoc. 1995)
- WILMOT, T.F. Mittagong NSW (Assoc. 1998)
- WILSON, I.R. Rev. BA Macq, MApplSc NSW. Horsham VIC (1977)
- WILSON, M.A. Prof. BSc Auckland, MSc(Hons) Auckland, PhD Auckland, DSc Auckland. CASTLE HILL NSW (1996)
- WINCH, D.E. A/Prof. PhD, MSc, FRAS University of Sydney NSW (1968; Pres. 1988; P.1)
- WOOLLETT, R.W. BSc BE (Sydney) Mosman NSW (1999)
- WRIGHT, C.E. Mittagong NSW (Assoc. 1994)
- WRIGHT, C.S. ADip.A. BA. MA (Hons) Kingswood NSW (1999)
- WYLIE, R.G. Dr PhD MSc, FAIP, FInstP. Bellevue Hill NSW (1960)
- XIAO, L. Dr BSc MSc PhD. Univ. of Technol. Syd. Broadway NSW (1999)
- YATES, D.A. Dr FRAS. Harbord NSW (1977)
- YOUNG, C.G. B.A.Geol. Strathfield NSW (1971)

Journal & Proceedings of the Royal Society of New South Wales, Vol. 133, p. 117-120, 2000 ISSN OO35-9173/00/0200117-4 \$4.00/1

A

INDEX TO VOLUME 133

A	
Abstracts of Proceedings 1999–2000	63
Abstracts of Theses	
Cooper, I.	61
Hanson, R.D.	
Hurdal, M.K.	
Kao, M.	
Argyle Diamond Deposit, Western Australia, Gayle Webb	40
Ashley, P.M., Mineral Occurrences in the Olary Domain, South Australia	2
"Australia's Greatest Mineral Deposits". Extended Abstracts of the 23^{nd} Annual	
Conference of the States Mineralogical Societies, Broken Hill, NSW, June 2000	1
List of Contributors	70
Awards, Citations	67 - 69
В	
Baker, A.T., The Foundation of the Sydney School of Co-ordination Chemistry,	
Presidential Address, 4th April 2000	45
Basden, Alison, Recipient of the Senior Research Studentship, 1999	69
Bevins, Richard E., Melchiorre, Erik, Williams, Peter A. and —. An Oxygen Isotope	00
Thermometer for Cerussite; Applications at the Block 14 Mine, Broken Hill, NSV	V 22
Biographical Memoirs	
Sir Mark Oliphant	97
James Langford Griffith	104
James Lee Heron	104
Birch, Bill, The Iodine Puzzle at Broken Hill	4
Bottrill, R., The Mt. Lyell Mines, Tasmania	5
	-
Chapman, J.R., Minerals of the Cobar Mining District	7
Chemistry.	
The Foundation of the Sydney School of Co-ordination —. Baker, A.T.,	45
Presidential Address, 4th April 2000 Funeral Arrangements for Plants: An Essay in Organic Geochemistry,	45
	71
Wilson, M.A., $(32^{nd}$ Research, Liversidge Lecture 2000)	71
Clarke Medal 1999 Clarke, Peter, Greenbushes: A 19 th Century Mine Producing 21 st Century Minerals	67
	9
Colman, Peter, Recipient of the James Cook Medal for 1999	68
Cook (James Cook) Medal for 1999	68
Copper Minerals from the Moonta and Wallaroo Mines, South Australia, Pring, Allen	27
Creelman, Robert A., The Nature and Significance of Colloform Textures in the Pernat	-
Lagoon Copper Deposits, South Australia Creaselay Marlin, Registrant of the Edgeworth David Medal for 1000	11 68
Crossley, Merlin, Recipient of the Edgeworth David Medal for 1999	08

continued on next page

D Downes, Sharon, Recipient of the Senior Research Studentship 1999	60
	69
E Edgeworth David Medal for 1999 Evotio Secondary Conner Mineralization in the Feature Mt. Ice Black Northwest	68
Exotic Secondary Copper Mineralisation in the Eastern Mt. Isa Block, Northwest Queensland, Sharpe, James L. and Williams, Peter A.	31
F	
Financial Report	106
G	
Gallagher, Andrew and Plimer, Ian. The Origin of Fault Zone Minerals at	
Broken Hill, NSW Geodiverse Gemstone Deposits, New England, NSW, Sutherland, F. Lin	14
Geology	38
New South Wales	1,4,7,22,25,38,42
South Australia	2,11,27
Western Australia	9,40
Victoria	15
Tasmania	5
Queensland	17,29
Northern Territory	20
Geology	01
Geology and Geochemistry of the Wallendbeen Area, NSW, Cooper, I. (Thesis Abs.) Extended Abstracts of the 23 rd Annual Conference of the States' Mineralogical Societies	61
Minerals of the Queen Sally Mine, North-west Queensland, Munro-Smith et al.	1 86
Tectonic Evolution of the Marlborough Region, South Island New Zealand (Th. Abst.)	95
Greenbushes: A 19 th Century Mine Producing 21 st Century Minerals, Clarke, Peter	9
Griffith, James Langford, Biographical Memoir	104
Н	
Hansen, R.D. Physical Activity the IGF-I Axis, and Body Composition in 55 to 75 Year-old	
Women (Thesis Abstract)	92
Henry, Dermot, The Occurrence and Origin of Gold Nuggets in Victoria	15
Heron, James Lee, Biographical Memoir	104
I	
Iodine Puzzle at Broken Hill. The —. Burch, Bill	4
L Lawrence, Laurie J., Mineral History of the Mount Morgan Copper-Gold Deposit,	
Queensland	17
w wooddaada	11

continued on next page

INDEX

M	
McColl, Don, Minerals of the Harts Range, Northern Territory	20
Melchiorre, Erik, Williams, Peter A. and Bevins, Richard E., An Oxygen Isotope	
Thermometer for Cerussite; Applications at the Block 14 Mine, Broken Hill NSW	22
Membership List	110
Mine Geology and Mineral Localities at Broken Hill, New South Wales, Webster, Tony Mineral Deposits. "Australia's Greatest —. Extended Abstracts of the 23 nd Annual	42
Conference of the States Mineralogical Societies, Broken Hill, NSW, June 2000 Mineral History of the Mount Morgan Copper-Gold Deposity, Queensland, Lawrence,	1
Laurie J.	17
Mineral Occurrences in the Olary Domain, South Australia, Ashley, P.M.	2
Minerals, Paragenesis and Occurrences	$^{-}2-44$
Minerals of the Cobar Mining District, Chapman, J.R.	5
Minerals of the Harts Range, Northern Territory, McColl, Don	20
Mineralogy of the Currently Procuding Lodes, Broken Hill, New South Wales, The —.	20
Murray, Jane	25
Medicine	20
Physical Activity the IGF-I Axis, and Body Composition in 55 to 75 Year-old Women,	
Hansen, R.D. (Thesis Abstract)	92
Mathematical and Computer Modelling of the Human Brain, Hurdal, M. (Th.Abs.)	94
Mount Isa: A Mineralogical Deposit of World Significance, Stacy, George	36
Mount Lyall Mines, Tasmania. The —. Bottrill, R.	5
Munro-Smith, V., Ramsden, A.R., Sharpe, J.L. and Williams, P.A.,	0
Minerals of the Queen Sally Mine, North-west Queensland	86
Murray, Jane, The Mineralogy of the Currently Producing Lodes, Broken Hill, New	00
South Wales	25
	20
N	
Nature and Significance of Colloform Textures in the Pernatty Lagoon Copper Deposits, South Australia. The —., Creelman, Robert A.	11
0	
Occurrence and Origin of Gold Nuggets in Victoria, The —., Henry, Dermot,	15
O'Connor, Daniel John, Recipient of the Royal Society of New South Wales Medal for 1999	67
Oliphant, Sir Mark, Biographical Memoir	97
Origin of Fault Zone Minerals at Broken Hill, New South Wales. The —.,	0.
Gallagher, Andrew and Plimer, Ian.	14
Oxygen Isotope Thermometer for Cerussite; Applications at the Block 14 Mine, Broken	
Hill NSW. An —., Melchiorre, Erik, Williams, Peter A. and Bevins, Richard E.	22
P	
F Paragenesis and Spatial Distribution of Secondary Copper Minerals in the Eastern	
	29
Mount Isa Block, Queensland, Sharpe, James L. Plants, Funeral Arrangements for —: An Essay in Organic Geochemistry, Wilson, M.A.	29 71
i ianus, i unerai Arrangements ioi —. An Essay in Organic Geochemistry, Wilson, W.A.	11

continued on next page

INDEX

 Plimer, Ian, Gallagher, Andrew and, The Origin of Fault Zone Minerals at Broken Hill, New South Wales. Presidential Address 4th April, 2000 Pring, Allen, Copper Minerals from the Moonta and Wallaroo Mines, South Australia 	14 45 27
${f Q}$ Queen Sally Mine, North-west Queensland. Minerals of —, Munro-Smith V. et al.	86
 R Ramsden, A.R., Sharpe, J.L. and Williams, P.A. Munro-Smith, V. —, Minerals of the Queen Sally Mine, North-west Queensland Richest Lode and the Silver City. The —., Solomon, Richard Research, Liversidge Lecture (32nd), Wilson, M.A. 	86 33
S Sharpe, James L. The Paragenesis and Spatial Distribution of Secondary Copper Minerals in the Eastern Mount Isa Block, Queensland	29
Sharpe, James L. and Williams, Peter A., Exotic Secondary Copper Mineralisation in the Eastern Mt. Isa Block, Northwest Queensland Sharpe, J.L. and Williams, P.A. Munro-Smith, V., Ramsden, A.R., —	31
Minerals of the Queen Sally Mine, North-west Queensland Shine, Richard, Recipient of the Clarke Medal 1999 (Zoology)	86 67
Society Medal, Royal Society of —. Solomon, Richard, The Richest Lode and the Silver City Stacy, George, Mount Isa: A Mineralogical Deposit of World Significance	67 33 36
Studentships (Senior Research) Awards Sutherland, F. Lin, Geodiverse Gemstone Deposits, New England, NSW	69 38
W	
Webb, Gayle, Argyle Diamond Deposit, Western Australia, Webster, Tony, Mine Geology and Mineral Localities at Broken Hill, New South Wales Williams, Peter A. and Bevins, Richard E., Melchiorre, Erik, An Oxygen Isotope	40 42
Thermometer for Cerussite; Applications at the Block 14 Mine, Broken Hill NSW. Williams, Peter A., Sharpe, James L. and —., Exotic Secondary Copper Mineralisation in	22
the Eastern Mt. Isa Block, Northwest Queensland Williams, P.A. Munro-Smith, V., Ramsden, A.R., Sharpe, J.L. and —,	31
Minerals of the Queen Sally Mine, North-west Queensland Wilson, M.A. Funeral Arrangements for Plants: An Essay in Organic Geochemistry 32^{nd} Research, Liversidge Lecture 2000	86 71



JOURNAL AND PROCEEDINGS OF THE

ROYAL SOCIETY OF NEW SOUTH WALES

Volume 133 Parts 1 to 4 (Nos 395-398)

2000

ISSN 0035-9173

PUBLISHED BY THE SOCIETY PO BOX 1525, MACQUARIE CENTRE, NSW 2113 Issued (Parts 1-2) June, (Parts 3-4) December 2000

CONTENTS

Vol. 133 Parts 1–2

Extended Abstr Mineralogical S	EATEST MINERAL DEPOSITS' racts of the 23rd Annual Conference of the States' ocieties, Broken Hill, New South Wales, June 2000 r a list of authors)	1
BAKER, A.T. The Foundation of the Sydney School of Coordination Chemistry Presidential Address, 5th April 2000		45
ABSTRACT OF TH COOPER, I. G	ESES eology and Geochemistry of the Wallendbeen Area, NSW.	61
ANNUAL REPORT OF COUNCIL FOR YEAR ENDED 31ST MARCH 2000 Citations for Awards		
	Vol. 133 Parts 3–4	
Funeral Arrange	NNANGARA, G.S. KAMALI & SMEULDERS, D.E. ements for Plants: An Essay in Organic Geochemistry Research Lecture	71
	, RAMSDEN, A.R., SHARPE, J.L. & WILLIAMS, P.A. Queen Sally Mine, North-west Queensland	86
ABSTRACTS OF TH HANSEN, R.D.	HESES Physical Activity, the IGF-I Axis, and Body Composition in 55 to 75 Year-old Women	92
HURDAL, M.K.	Mathematical and Computer Modelling of the Human Brain with Reference to Cortical Magnification and Dipole Source Localisation in the Visual Cortex	94
KAO, M.	Tectonic Evolution of the Marlborough Region, South Island, New Zealand	95
BIOGRAPHICAL M		07
Sir Mark Oliphant James Langford Griffith		97 104
James Lee Heron		104
FINANCIAL STATEMENT		106
MEMBERSHIP LIST		110
INDEX TO VOLUME 133		117

NOTICE TO AUTHORS

Manuscripts should be addressed to The Honorary Secretary, Royal Society of New South Wales, PO Box 1525, Macquarie Centre, NSW 2113. Manuscripts submitted by a non-member (through a member) will be reviewed by the Hon. Editor, in consultation with the Editorial Board, to decide whether the paper will be further considered for publication in the Journal.

Manuscripts are subjected to peer review by an independant referee. In the event of initial rejection, manuscripts may be sent to two other referees.

Papers, other than those specially invited by the Editorial Board on behalf of Council, will only be considered if the content is substantially new material which has not been published previously, has not been submitted concurrently elsewhere nor is likely to be published substantially in the same form elsewhere. Well-known work and experimental procedure should be referred to only briefly. Short notes Letters to the Editor and short notes may also be submitted for publication.

Three, single sided, typed copies of the manuscript (double spacing) should be submitted on A4 paper.

Captions to illustrations and a Table of Contents should be prepared on separate sheets.

Spelling should conform with "The Concise Oxford Dictionary" or "The Macquarie Dictionary". The Systéme International d'Unites (SI) is to be used, with the abbreviations and symbols set out in Australian Standard AS1000.

All stratigaphic names must conform with the International Stratigraphic Guide and new names must first be cleared with the Central Register of Australian Stratigraphic Names, Australian Geological Survey Organisation, Canberra, ACT 2601, Australia. The codes of Botanical and Zoological Nomenclature must also be adhered to as neccessary.

The Abstract should be brief and informative.

Tables and Illustrations should be in the form and size intended for insertion in the master manuscript - 150 mm x 200 mm; column width 72 mm. If this is not readily possible then an indication of the required reduction (such 'as reduce to 1/2 size') must be clearly stated.

Maps, diagrams and graphs should generally not be larger than a single page. However, larger figures may be split and printed across two opposite pages.

The scale of maps or diagrams must be given in bar form.

Half-tone illustrations (photographs) should be included *only* when essential and should be presented on glossy paper.

All tables and illustrations should be numbered serially with Arabic numerals and each must have a caption.

References are to be cited in the text by giving the author's name and year of publication. References in the Reference List should be listed alphabetically by author and then chronologically by date. Titles of journals should be cited in full - not abbreviated.

MASTER MANUSCRIPT FOR PRINT-ING

The journal is printed from master pages prepared by a desktop publishing program. When a paper has been accepted for publication, the author(s) will be suplied with a guide to acceptable electronic format for the submission of the revised manuscript. Galley proofs will be provided to authors for final checking prior to publication.

REPRINTS

An author who is a member of the Society will receive a number of reprints of their paper free. Authors who are not a members of the Society may purchase reprints.

CONTENTS

Vol. 133 Parts 3 and 4

· · ·	NNANGARA, G.S. KAMALI & SMEULDERS, D.E. ements for Plants: An Essay in Organic Geochemistry	
32^{nd} Liversidge Research Lecture		71
	, RAMSDEN, A.R., SHARPE, J.L. & WILLIAMS, P.A.	0.0
winerals of the	Queen Sally Mine, North-west Queensland	86
ABSTRACTS OF TI	HESES	
HANSEN, R.D.		
	Composition in 55 to 75 Year-old Women	92
HURDAL, M.K.	Mathematical and Computer Modelling of the Human Brain with Reference to Cortical Magnification and	
	Dipole Source Localisation in the Visual Cortex	94
KAO, M.	Tectonic Evolution of the Marlborough Region, South	
	Island, New Zealand	95
BIOGRAPHICAL M	EMOIRS	
Sir Mark Oliphant		97
James Langford Griffith		104
James Lee Heron	n	104
FINANCIAL STATEMENT		106
MEMBERSHIP LIST		. 110
INDEX TO VOLUME 133		117

ADDRESS Royal Society of New South Wales, PO Box 1525, Macquarie Centre, NSW 2113, Australia

*1*2 •

DATE OF PUBLICATION December 2000